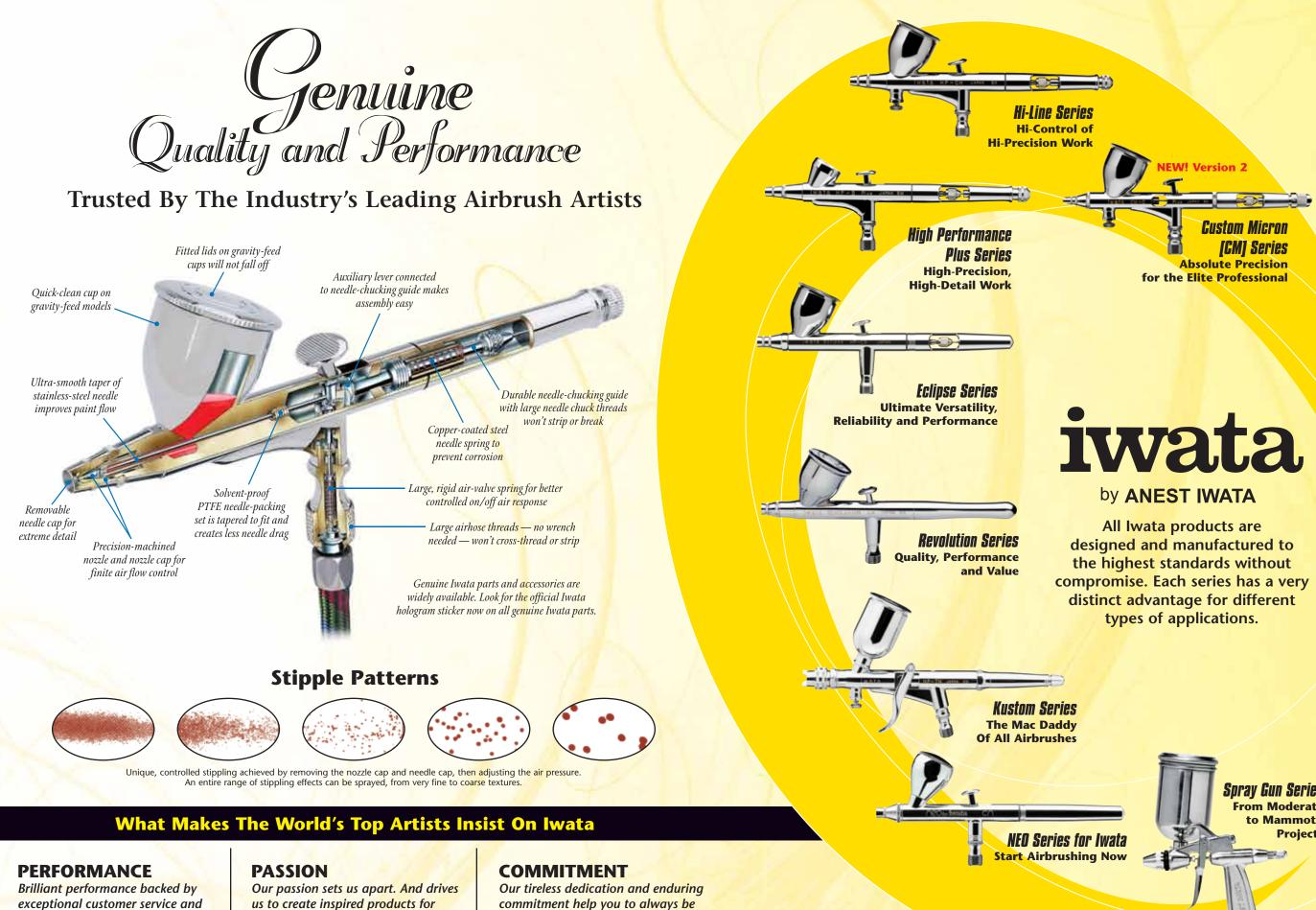


INNALA

by ANEST IWATA

Airbrush Products Catalog





at your creative best.

©2014 Anest Iwata-Medea, Inc. All rights reserved. Medea, the Medea logo, Air Medea, Cobra Coil, Com-Art and Com-Art Colors, Medea Airbrush Cleaner, Medea Super Lube, Medea Textile and Medea Textile Colors, Shark Compressor Logo and Straight Shot are trademarks Medea Airbush Products. Wata Custom Micron, Iwata Hi-Line and Wata Edipse are trademarks of ANEST IWATA Corporation. Iwata and the wata logo are registered trademarks of ANEST IWATA Corporation. All other trade

artists like you.

technical expertise.





IWATA Premier Service Plan

Iwata offers the industry's best customer service and the most comprehensive product warranties.

If anything should go wrong, know that we take pride in backing all of our products with exceptional repair and technical support.

techsupport@iwata-medea.com 503-253-7308 M-F 8:00AM - 4:30PM **Pacific Time**

Spray Gun Series From Moderate to Mammoth **Projects**

Airbrushing Acrylics on Canvas

Using acrylic paints in an airbrush is actually quite common in the arts-and-crafts fields. Noted artist, author and airbrush instructor Robert Paschal uses the HP-C Plus, coupled with a Power let compressor, for creating illusions of shadows, adding highlights and creating special effects.

Since acrylic paints are heavy-bodied by nature, they need to be thinned a bit before spraying, and typically require an airbrush with larger tip/needle combinations. When working on small areas, the Eclipse gravity-feed (HP-CS, HP-BS) and side-feed (HP-SBS) brushes are great for details, while the bottom-feed HP-BC Plus and Eclipse HP-BCS are ideal when doing background work or when larger volumes of paint are required.



Robert Paschal www.arttalk.com

'When airbrushing on canvas, artists' acrylic colors are a preferred medium. They can be thinned easily to a sprayable consistency. They dry quickly so you can work fast. They are flexible and have good adhesion. And they work well on raw, gessoed or prepared canvases. Acrylic colors are waterproof, permanent and will not fade. When spraying acrylics for small, detailed areas, I recommend the gravity-feed HP-C Plus. And for spraying larger areas, I recommend the bottom-feed Eclipse BCS.

The airbrush is an excellent tool for casting shadows. It delivers the soft granular spray required for creating the illusion of objects floating in space. I recommend the gravity-feed Iwata HP-C Plus to achieve these effects because the softer the spray, the better the illusion. The airbrush is also ideally suited for the development of a hard edge when painting with acrylics - simply airbrush along a masked area to capture the spray. The tighter the mask is attached to the work surface, the harder the edge will be. Acrylics can be sprayed along stencils and masks without fear of bleeding."

Airbrushing Watercolors

Watercolors are one of the most natural mediums for use with an airbrush because it's a transparent media and airbrushes apply colors in a transparent fashion. Respected artist, lecturer and avid golfer Kirk Lybecker says, "Airbrushes are often used to enhance places where watercolors are weak like in washes."

Lybecker, who often works with watercolors, prefers the Custom Micron CM-SB and CM-B because of their phenomenal control and powers them with a quiet Shark compressor. Lybecker sometimes uses a CM-C for slightly larger areas and an RG-3 mini spray gun for blocking in larger background areas. Casual airbrush users painting with watercolors may prefer the gravity-feed HP-C Plus or HP-B Plus, which allow for spraying at low air pressures to maximize coverage and minimize over-spray. Both of these airbrushes work extremely well with the Smart let or Power let compressors.



Kirk Lybecker www.lybeckerstudios.com

"Using an airbrush in a watercolor painting is a natural marriage. Watercolors are thin and flow easily even through the finest of airbrushes. If you are tired of drab washes, enhance your washes with the use of an airbrush to fortify the color, such as getting deeper blues in the sky. You can also accentuate details like picking out smaller shadows. And, most importantly, you can build layered colors so that you can get the depth and intensity of an oil painting with watercolors.

I use the Iwata Custom Micron airbrushes because they are a perfect blend of the capacity to do extremely fine details and subtle blending, and for their easy cleaning and maintenance. The low air-pressure use allows me to do a lot of work without having to use frisket film or similar masking mediums.

The RG-3 mini Spray Gun gives me excellent control for large sprays, allowing for even, subtle background sprays."

Illustration

Illustrations are typically commercial and designed for eventual reproduction. These artistic renderings are often done on illustration board, paper or similar substrates, most likely using thin paint, inks or dyes.

An illustrator like Michael Cacy uses the CM-B or CM-SB for the finest detail work since they perform well at extremely low air pressures. The CM-C, HP-B Plus and HP-SB Plus can be used for detail and general rendering purposes, while the HP-C Plus is good for some detail and background coverage. These models are all good for working on small- to medium-sized work, which is typical for illustration.

Professional illustrators often rely on powerful, yet silent compressors with air-storage tanks for consistent and uninterrupted airflow like the Power Jet and Shark compressors.



Michael Cacv

"The Eclipse CS is a dynamite airbrush for over-painting oil-based colors over the top of my illustrations. Using a rub out or pick-up technique with a kneaded eraser lifts up the oils, revealing the under painting. This technique adds another dimension to my work. Once airbrushed on, you can control the drying time, meaning that you can start rubbing out an area almost immediately. Also, by airbrushing you have more control because you can gauge the value – it can be more subtle or pronounced than it would be if it were brushed over.

I use the Iwata Custom Micron for all critical work, such as precise detail. The Iwata HP-C Plus is without a doubt the best all-around illustrator's airbrush ever.

Murals

Mural painting is typically done with airbrushes that have larger fluid capacities and with spray guns. Designer, mural painter and artist A.D. Cook prefers the RG-3 and W-101 spray guns, and uses a variety of other airbrushes, including the HP-C Plus and Custom Micron like the CM-SB. He powers his wares with a Shark compressor.



A.D. GOOK www.ADCook.com - www.ADCookFineArt.com - www.AirbrushTour.com require the use of my Iwata Custom Micron airbrushes.'

Automotive

Individualism and creative expression turn vehicles of today, cycle tanks and custom auto painting into works of art. Artist, author and instructor Craig Fraser of Kal Concepts is at the forefront of this creative movement that's rapidly growing in popularity. The Kustom Eclipse CS is the workhorse of his studio, while the CM-C Plus allows for the greatest details.

The side-feed Eclipse HP-SBS (Autographics version) is quickly becoming a mainstay in the field because of its 1 oz side-mounted bottle, which allows for greater vision of the work since you can see directly over the nozzle. The Power Jet and Shark compressors lend themselves well to casual workloads.

Iwata's arsenal of various Spray Guns rounds out the offerings for this type of work. Fraser is also the designer of the haunting SkullMaster Series Freehand Airbrush Templates from Artool.



Craig Fraser www.gotpaint.com "Though I've tried many brands of airbrushes, I can truly say I haven't found a brush that can rival the accuracy and durability of my Iwatas. Whether I'm painting with automotive urethanes or water-based Com-Art Colors, the Kustom Eclipse CS is the workhorse of my studio. Not only does it deliver consistent fine lines and details that I demand, it also maintains that consistency for many years. I've always been impressed with the Custom Micron for the incredible detail work it allows me to do. The Autographics side-feed and top-feed models of the Eclipse series allow for added versatility and work areat with solvent-based urethanes and toners. At Kal Koncepts/ Air Syndicate, we have been using the LPH Automotive Spray Guns. Iwata is the rare company with a complete line of guns and airbrushes where every model is a winner. Whether you need razor-sharp detailed illustration or full-tilt custom automotive spraying, Iwata's arsenal has the gun for every job.

Special FX Special Effects pioneers implemented airbrushes into their studios to expand their ability to take-on projects of all types and scales. Today airbrushes have become an indispensable tool for artists working in film, television and haunting industries and their use continues to grow.



Tim Gore

"Almost thirty years in the film special effects field making creatures and characters has taught me many things. One thing I've learned is when I am creating a memorable "monster," I need a "MONSTER" airbrush! That airbrush is IWATA. Iwata professional airbrushes never let me down, whether on a dinosaur-sized beast down to fine animatronic eyes and miniatures. I can count on my Kustom Eclipse CS and my Micron CM and larger spray guns to bleed life into anv creature on my list. If you need the best, buy the best — IWATA!"

Sians

Because of Julian "Mr. J" Braet, Bob Bond, Butch Anton, David Shaw and Jay Landsberg, using an airbrush in sign making has become a popular tool for creative solutions. The Eclipse HP-BCS and the Power Jet compressor are the preferred choice for most sign-making professionals.

Special effects on vinyl signs like fades and color blends are easily achieved with an airbrush. Sign makers also like the HP-C Plus and Eclipse HP-CS for highlights and guick special effects, and for touching up plotted images. Both of these airbrushes run well with the Smart Jet compressor for light applications, but serious "power users" prefer the Shark compressors.

Julian "Mr. J" Braet



"The airbrush is a great tool for adding highlights and dimension to the lettering on signage, vehicle lettering and vinyl graphics. Using an airbrush adds color faster and makes creating special effects easier. Light background sprays for panels and additional special effects are easily achieved with an airbrush.

I use the Iwata Eclipse HP-CS because it is the easiest to use and it's **the best all-around** airbrush for sign makers of all skill levels. I use the Iwata RG-3 for large areas, basecoats and backgrounds, and also for putting on topcoats and clear-coats."

"My paintings are very time consuming. Iwata airbrushes are reliable, easy to maintain and comfortable, making them easy to use for long periods of time. I have always believed in using the best equipment for the job at hand. To cover large areas of the surface with precise gradation or other special effects, the RG-3 or W-101 are indispensable. For detailed work, I prefer to use the Iwata HP-BC Plus because I can make quick color changes. Special projects

compressor



To answer this question, many different factors need to be taken into account. Finding the right airbrush for the right application can help make your project turn out perfectly.

Here are some suggestions for airbrushes and compressors for different applications. **Product combinations** are based on typical techniques, and basic assumptions are made for type of paints being sprayed and at typical operating air pressures for each application.

Please note this is just a starting point and may not indicate the personal preference of certain users or professionals in different areas of expertise.

Beauty Art

The airbrush has become a significant tool for progressive beauty professionals. Commonly used in the film industry, airbrushes are now finding a home in the modern make-up artist's repertoire, creating flawless glamour looks on all skin types, including difficult complexions.

In contemporary salons and spas, body spraying is in tremendous demand as Airbrush Sunless Tanning replaces harmful UV rays as the bronze of choice for modern, health-conscious men and women.

Airbrush tattoo products by Medea offer an alternative to the real thing and are fun and easy to apply. Multifaceted artist, author and instructor Pamela Shanteau takes it to a new level with elaborate body-art using a combination of airbrushes. Using the Eclipse HP-CS, HP-BS and HP-BCS powered by a Power Jet compressor, Pamela rides the cutting edge in her body art designs.



Laura Glass

"Iwata has specialized, multi-purpose airbrushes for all of my endeavors in the world of beauty. For versatility in make-up I like to use the Eclipse CS or Revolution CR for their smooth atomization and ability to handle heavier make-up formulations.

For airbrush tanning at home I like Eclipse BCS. When a 5 minute tan is in order you can't beat the Eclipse G6 or the Iwata RG-3. Paired with an Iwata Studio Series Power let Lite compressor or Maxx let for a serious professional set up.

For fingernail art and other forms of fine detailing, Iwata's High Performance Plus and Hi Line Series airbrushes allow for optimum control at minimal air pressures.'

T-Shirts

Textile paints, like Medea Textile colors, that are used for painting T-shirts are made with heavier-bodied pigments similar to acrylics and require larger tip/needle combinations, as well as powerful air compressors.

Mark "The Shark" Rush, textile painting guru and designer of the Great White Shark compressor, prefers his fleet of 15 Iwata Eclipse BCS airbrushes and his own Great White Shark compressor. The Eclipse HP-CS proves to be a good choice for spot details and highlights.

The compressor recommended for textiles is the Shark compressor. While others may do some light duty such as home T-shirt painting, they will burn out if subjected to long hours at higher air pressures.



Mark "the Shark" Rush www.bigairbrush.com

"I've been airbrushing T-shirts for over 30 years and have seen a great evolution in equipment over the years. When you paint the volume of T-shirts I do, you must use equipment that is dialed in for speed as well as reliability.

I use a fleet of 15 Iwata Eclipse airbrushes and a Great White Shark silent air compressor from Iwata-Medea to meet my commercial airbrush needs. From fine lines and dagger strokes to broad multi-colored backgrounds, the Eclipse BCS does it all. Time is money in my business, so I use the best airbrush equipment made.'

RC Cars

Iwata now has airbrushes made exclusively for the new user and part-time airbrusher – the Revolution Series. The Revolution airbrushes include all of the quality and performance that made lwata famous and are affordably priced. With the quality, performance and value of both gravity- and siphon-feed models, hobby and model builders will appreciate the fantastic finish that can be achieved. Painters who want more detail may choose to step up to the Eclipse and/or HP Plus Series.



LARTY GENOVA www.kustomrcgraphics.net

"I use the Iwata HP-C Plus for detail shadowing, the Eclipse HP-BCS for large cover areas and the Eclipse HP-CS for normal shadowing.

I get emails all the time asking what airbrush I suggest someone should buy to start airbrushing with. I always reply lwata for sure! Reason: I am self taught and I bought all the others when I was starting out. When I finally bought an Iwata, that was it, I was hooked. Buy the best the first time!"

Model Railroad

Model train enthusiasts who want fine detail use the Custom Micron CM-B and also the HP-SB Plus powered by the Sprint let, Smart let or Power let compressors.



Alan Houtz

"As a custom painter I have seen the desire for museum quality models increase dramatically. Iwata airbrushes from the Eclipse CS to the Custom Micron B give me the flexibility to achieve any level of detail I can imagine, and give my customers the highest quality finishes on their models.

Static Scale Models

The resurgence of plastic-model-kit and resin-kit building has created a need for new advances in airbrush technology. No more slapping on paint with a brush — realism is the goal and an airbrushed finish is the answer.

An avid resin-kit builder and a contributing writer to many hobby magazines, Tom Grossman frequently uses the Revolution CR, powered by a Smart let compressor. The gravity-feed Eclipse CS allows for excellent detail with modestly heavy pigments, yet also allows for large background coverage.

Master model makers find that they prefer the finest details and often use the HP-SB Plus and also the CM-C in their work. Subtle shading and weathering are common uses for these two airbrushes, especially when powered by the Sprint Jet, Smart Jet or Power Jet compressor. Advanced users want the flexibility of a Shark compressor in their studios.

Tom Grossman



"Scale models come in polystyrene, resin, vinyl and/or metal. They also come in all sizes and subjects and each have something to offer. The finest finishes are best accomplished with the help of a good, reliable airbrush. The Iwata line has a great airbrush for every modeling need, skill level and budget.

Iwata products work well with a variety of mediums. I like acrylics for their user and environmentally friendly chemistry. Com-Art transparent and opaque paints are great for effects and shading like weathering and flesh tones. Iwata airbrushes can deliver the same great performance with enamels and lacquers, too. I like the quick clean-up between colors with gravity-feed designs and the small amount of paint that can be used. After all, it's not the paint job, it's the touch up that makes a kit come to life. The affordable Revolution CR fits the bill for base coats, simple schemes and basic stencil work. An Eclipse HP-CS is my choice for most other modeling applications because of its greater control and versatility. When it's time for some fine detail, crisper lines without masking and work with smaller scale subjects, I use an HP-C Plus."

Cake Decorating / Bakery Industry

There has been a recent resurgence in the popularity of cake decorating and other forms of sugar art. The airbrush has been a proven time saving tool. Not only are artists using food coloring, which runs as thin as water, but also using cocoa butter, which must be heated and cools hard very quickly. The challenge is very difficult but very rewarding with the right tools.



Bobby Martin

"When I airbrush on buttercream frosting, I only get one shot, so I prefer the Neo gravity feed. I can run the thinnest food coloring at the lowest pressure and not worry about blowing buttercream off the cake. It is so easy to maintain, and you can't help but appreciate the quality of the most affordable airbrush on the market. When you want to make the impossible possible, I grab my Eclipse and I can airbrush the most elaborate work directly on chocolate as well. The Eclipse is the most versatile airbrush and has been my go to airbrush for years, and has proven to have limitless potential for all forms of sugar art."

Taxidermy And Woodcarving

Taxidermists use airbrushes for all different types of works from patterns on fish to subtle shading. Typically taxidermists prefer the Eclipse HP-BCS and the Eclipse HP-CS because of their versatility. They also use the HP-C Plus and HP-B Plus for subtle details. Users with a preference for single-action select the Revolution SAR.

Because of the style of work, more control of the air compressor is usually required. The powerful and reliable Power let is great for casual taxidermy uses while the high-powered Shark compressors are popular choices for larger, busier shops.

Professional woodcarvers often compete for tremendous cash prizes. They require the ultimate in precision and fine-tuned control. The Custom Micron Series (CM-B, CM-SB and CM-C Plus) airbrushes are the best choice for these users. These airbrushes are best powered by any of the Iwata Studio Series Power let compressor models.



Jeff Lumsden World Taxidermy Champion

"I have found the Iwata Eclipse HP-SBS to be the best airbrush for 'all' of my taxidermy finishing. It is extremely reliable and was designed as a detail airbrush for acrylic paints. Besides its flawless performance for general shop use and detail fish painting, it offers 360 degree 'no spill' painting and left or right side cup ports!"

Stenciling And Decorative Painting

Sponges used to be the only choice when it came to stenciling, and decorative painters stuck with their bristle brushes. When artist and instructor Sheri Hoeger (the Mad Stencilist) began using an HP-C Plus airbrush and then craft guru Lindy Brown became enthused about her Eclipse HP-BCS and gravity-feed HP-BS, the airbrush became an essential tool.

Lindy Brown powers her airbrush with an Iwata Studio Series Smart Jet air compressor. Crafters, stencilers and decorative painters will also appreciate the virtues of the Eclipse HP-CS and Revolution SAR for spraying heavier paints. Compressors, like the Sprint Jet, make airbrushing affordable. Professionals with studios or shops might prefer a Power let or Shark compressor.

And So Many Other Uses...

Every day we discover new and unique uses for airbrushes from our customers.



Custom Micron

Absolute Drecision for the Elite Drofessional

VERSION 2

For the elite professional who demands precise and accurate control of very detailed spraying, the Custom Micron Series is built to be the "best of the best," hand-tested and adjusted by the world's leading airbrush technicians. Special machining processes along with the meticulous hand-fitting of the parts create an airbrush with superb atomization and incredible control. By removing the crown cap and nozzle cap, these airbrushes will spray an entire range of stipple effects, from very fine to coarse textures.

The Custom Micron Version 2 has the same superb atomization but boasts new features. All Custom Microns now feature an ergonomic trigger, a single-piece auxiliary lever/needle-chucking guide to provide easy assembly and the crown cap dock.



Ergonomic trigger prevents finger fatigue



Never lose your crown cap again with the crown cap dock

Iwata Custom Micron CM-C Plus Perfect Performance that's Simply Unmatched

The next evolution of peerless performance. Inspired by the already proven, industry-leading Custom Micron series, the Custom Micron CM-C Plus drives automotive and illustration airbrushing into the future with innovative features that have to be experienced to be believed.

Iwata Custom Micron CM-C Plus — ICM 4502

• Using the same matched-head assembly as the other trusted Custom Micron airbrushes, the Custom Micron CM-C Plus has the same precise feel that's entirely unique to a Custom Micron airbrush (.23 mm nozzle)

- A breakthrough technology, the Micro Air Control (MAC) Valve enables infinite control of the airflow at the head of the airbrush, which provides even more control of stippling, fine details and finely atomized background spraying
- The solvent-proof PTFE needle packing allows for the use of automotive or other solvent-based paints
- The funnel shape of the redesigned gravity-feed cup (1/3 oz) lets the airbrush be used effectively with only a couple drops of paint, ensuring a fast and thorough clean up
- A cutaway handle enables users to grab the needle-chucking nut and quickly pull back the needle to flush paint out of the cup and paint passageways for a quick and easy clean up



Iwata Custom Micron CM-C — ICM 4002

- Ideal for professional use where heavier paints are required (.23 mm nozzle) or when larger work is being created
- Features a larger 1/3 oz (9.9 ml) gravity-feed color cup for working with large volumes of paint

Iwata Custom Micron CM-B — ICM 2002

- The smallest nozzle and needle combination (.18 mm) for the most precise and accurate control of detail spraying
- Features a 1/16 oz (1.8 ml) gravity-feed cup that cleans quickly for rapid color changes
- A highly polished, hardened stainless-steel needle provides an exceptionally smooth transition from detail to mid-range spraying

Iwata Custom Micron CM-SB — ICM 3002

- The smallest nozzle and needle combination (.18 mm) for the most precise and accurate control of detail spraying
- 1/8 oz (3.5 ml) side-feed cup which is engineered for right- and left-handed use and lets you view directly over the top of the airbrush for up-close, fine detail work
- For larger artwork, the Custom Micron versatility is enhanced by an optional 1/4 oz (7 ml) side-feed cup, 1/2 oz (14 ml) gravity-feed cup or a 1 oz (28 ml) siphon bottle

The Iwata Custom Micron matched-head system ensures superior atomization





Custom Micron Head System

of the hand-matched head system means until the spray characteristics are as perfect as an airbrush can be. systems can be purchased to ensure the Custom Micron





Featuring the ultimate in air control directly at the nozzle with Iwata's Micro Air Control (MAC) Valve Technology, the Hi-Line Series doesn't just change air pressure instantly – it changes the way you airbrush.

Designed for artists who need extreme control of detailed spraying, this series uses larger diameter threads on the nozzle than the Original High Performance Series. This makes the nozzle much stronger when tightening it onto the airbrush and ensures better centering of the nozzle when it screws onto the airbrush body.

The Hi-Line Series is made with PTFE needle packing, a dual-purpose cutaway, pre-set handle and one-piece auxiliary lever/needle chucking guide.



A breakthrough technology, the Micro Air Control (MAC) Valve enables infinite control of the airflow at the head of the airbrush, which is different than just regulating the air pressure at the compressor.

- Lets users spray a coarse stippling effect to full atomization with a quick turn
- For fine line or detail work, it can be adjusted to create the optimum airflow for maximum control of the paint output
- By fully opening the MAC Valve, quick cleaning or wide background spraying can be achieved







Hi-Line HP-CH — H 4100



Iwata Hi-Line HP-AH — H 1100

• Features a 0.2 mm nozzle

• Larger threads on the nozzle offer a more secure fit and better centering of the nozzle on the body

• Sprays with one drop of paint in its 1/32 oz (0.9 ml) fluid cavity



Iwata Hi-Line HP-BH — H 2100

• Like the HP-AH, it has a 0.2 mm nozzle but has a larger 1/16 oz (1.8 ml) cup for holding more paint

• The gravity-feed cup features a smooth inside taper that provides for a quick and easy clean up

• Features a 0.3 mm nozzle and a large 1/3 oz (9.9 ml) tapered gravity-feed cup

• The larger nozzle and needle makes this an ideal airbrush for spraying a variety of paints from watercolors to solvent-based automotive paints





High-Performance Assembly

Each nozzle is precisely made on the industry's most sophisticated machinery. They are hand-tested to assure accurate control and fine atomization of the spray, and they are self-sealing, which eliminates the need for messy sealers. Unlike conventional brass nozzles, steel alloys are more durable and resist damage from harsh chemicals.



iwata High-Precision, High-Detail Work plus

Renowned as the professional's workhorse, the popular High Performance Series Plus airbrushes features:

- Dual-purpose, cut-away and pre-set handle for easy clean up and precise control of paint flow
- PTFE needle packing for automotive or other solvent-based paints
- Larger threads on the nozzle offer a more secure fit and better centering of the nozzle
- Redesigned tapered gravity-feed cups ensure easy clean up and more efficient paint flow
- Single-piece auxiliary lever/needle-chucking guide provides easy assembly

Iwata High Performance Plus HP-A Plus — H 1001

- Features a 0.2 mm nozzle and needle combination for high-precision, detail spraying
- The 1/32 oz (0.9 ml) fluid cavity is perfect for spraying small amounts of media in a small area



Iwata High Performance Plus HP-B Plus — H 2001

- Features a 0.2 mm nozzle and needle combination for high-precision, detail spraying
- 1/16 oz (1.8 ml) gravity-feed color cup

Iwata High Performance Plus HP-SB Plus — H 3001

- Features a 0.2 mm nozzle and needle combination for high-precision, detail spraying
- 1/8 oz (3.5 ml) side-feed color cup allows right- or left-handed use, and for slow detail spraying and better vision of the work surface
- Optional 1/4 oz side cup, 1/2 oz gravity cup or a 1 oz siphon bottle add to the versatility of this airbrush





- A practical choice for most airbrush uses

- quick color changes
- in the industry

Iwata High Performance Plus HP-BC Plus — H 5001

- a certain set of colors
- Comes with 3/4 oz (21 ml) glass jar









Limited Edition* Iwata High Performance Original HP-C — H 4050 Who knew 50 years ago when Iwata introduced the HP-C airbrush, it would start the modern day airbrush revolution? But it did when famed artists Charlie

The Iwata HP-C allowed artists who airbrushed the ability to paint with acrylics which gave them the versatility they needed because they could work with both opaque and transparent colors. Using the HP-C with acrylics completely changed airbrush technique for these 3 hugely popular, trailblazing artists in the airbrush industry.

Because of these 3 artists' influence in the airbrush industry, the Iwata HP-C became the main airbrush in all illustration artists' arsenals. It was the go-to airbrush to create all the advertising & fine art graphics before the advent of computers.

Now you can own a piece of Airbrush History - the Original Iwata HP-C!

• Limited Edition: Engraved and numbered 0001-1000



Iwata High Performance Plus HP-C Plus — H 4001

• Its larger 1/3 oz (9.9 ml) gravity-feed cup and larger (0.3 mm) needle/ nozzle configuration allow for use with most media

• An airbrush that does it all - from fine hairlines to finely atomized background spray, along with an entire range of stippling effects

• The gravity-feed cup is useful for mixing custom colors and allows

• Short paint passageway from the cup to the front of the airbrush gives it a responsive feel and allows it to be one of the quickest cleaning airbrushes



• A high-detail, high-precision, 0.2 mm nozzle and needle combination, bottom-feed airbrush for artists who need guick color changes with

• Similar in spray characteristics and needle-nozzle size to the HP-C Plus, it has very good atomization and is extremely reliable

White, Dave Willardson and Michael Cacy, in 1981, switched to the gravity-feed Iwata HP-C from other brands of side-feed models.





High Performance plus

Descended from greatness, the HP Plus Series remains the cornerstone of the lwata line and continues the legacy of the original HP Series.

The original HP Series established the Iwata name in the creative community. It seems every artist or graphic designer had one. To this day, many artists are still using their original Iwata HP model.

And not only do Iwata airbrushes endure, but Iwata always strives for innovation to improve the creative process.



iwata S Eclipse

Ultimate Versatility, Reliability and Performance

The multi-purpose, high-paint-flow, versatile airbrushes of the Eclipse Series cover a wide range of uses. Because they can spray heavier paints and achieve a fine line as well as a 2" wide pattern, they are well suited for just about any application or project. These are the most popular lwata airbrush models due to their versatility, not to mention that they get such a varied spray pattern from just one size nozzle and needle.



Iwata Eclipse G-Series — Unique, Big-Time Performance

With a unique pistol-grip feel, the Eclipse G-Series airbrush-guns look like a miniature spray gun, but spray and perform like a large airbrush with their 0.3 - 0.6 mm stainless-steel nozzles.



E4=(HI

Iwata Eclipse G5 — ECL 9200

- Series Power Jet Compressors
- True center-post gravity-feed airbrush
- MAC Valve for precise control of air and spray
- Gives a true fan pattern spray like most spray guns
- 0.5 mm stainless steel nozzle for heavier paints
- Twilight-chrome finish
- 8 oz stainless-steel cup and lid
- Uses BT 050 spray gun hose

Iwata Eclipse G6

- 0.6 mm stainless steel nozzle

- Uses BT 010 airbrush hose

Iwata Eclipse G3 — ECL 9100

· Works with most twin-piston airbrush compressors like the Iwata Studio Series Power Jet Compressors

- True center-post gravity-feed airbrush
- MAC Valve for precise control of air and spray
- Round or fan a pattern. Gives a true fan pattern spray

• Kit Includes: Iwata Eclipse G3 Pistol-Grip Airbrush-Gun, 4 oz stainless-steel cup and lid

• Works with most twin-piston airbrush compressors like the Iwata Studio

• Kit Includes: Iwata Eclipse G5 Pistol-Grip Airbrush-Gun,

ECL 9000 — G6 Airbrush-Gun and two 3 oz jars with G6 fitting ECL 9001 — G6 Airbrush-Gun and 4 oz stainless steel gravity-feed cup

• Equipped with a long tapered needle that ensures a smooth transition between fine-to-wide background spray

• Utilizes a dual-purpose air cap and a fan adjustment valve that lets the airbrush spray a round pattern, useful for painting graphics, or fan pattern to create a smooth background spray (fan pattern requires a larger compressor)

• Uses a special fitting so airbrush bottles can be used instead of a gravity-feed cup (optional gravity-feed cups available), allowing for multiple color bottles to be interchanged quickly without having to clean a cup thoroughly





Eclipse Nozzle/ **Head Assembly**

The drop-in hardened steel nozzles are self-centering for perfect alignment and quick, easy assembly. High-paint flow, coupled with ultimate control through the entire spray range, is Iwata's trademark with the Eclipse style of airbrushes. With the interchangeable 0.35 mm high-flow nozzle/needle combination, even finer detail and control can be achieved (excludes the Eclipse G-Series).





Quality, Performance and Value

Start off airbrushing with the industry leader — Iwata. Made for users at all levels, the Revolution Series features top-of-the-line airbrushes at a great value. With breakthrough technology and performance, these airbrushes outperform all others in their price range.

Iwata Revolution Airbrushes Feature:

- Internal mix airbrush
- Ergonomic handle design
- Fine detail to 1-1/2" spray pattern
- Larger nozzle and needle combination (0.5 mm) makes for easier spraying of thicker or heavier paints
- Smaller nozzle and needle combination (0.3 mm) on AR and BR makes for easier spraying of thinner paints
- Redesigned trigger mechanism and larger needle-chucking nut for easy assembly
- Replaceable internal PTFE needle packing for use with solvent-based paints
- Value-priced

Iwata Revolution BCR R 2000 — Airbrush And 2 oz Bottle Only

- R 2001 Airbrush, 2 oz Bottle And Hose
- A 0.5 mm nozzle/needle combination, bottle-feed, dual-action airbrush for general-use spraving
- Siphon-feed model makes it easy to swap out bottles of specific colors quickly
- Useful for T-shirt painting, model-railroad landscapes, R/C car painting, airplane models and other general art, hobby and craft projects

The M Series features a single-action style trigger for simple operation. It's gravity-fed and internal-mix for superior spray results. The M Series airbrushes are perfect for airbrush cosmetics, body art, hobbies, models and other general applications.





lwata Revolution HP-M2 — R 1060

• Designed for low pressure applications



- - Great for custom automotive painting since the design offers a similar feel and comfort typical of spray gun usage
- Can also be used with Iwata 1 oz and 2 oz side-mount bottle sets, which are available separately

Iwata Revolution AR — R 1500

- A 03 mm nozzle/needle combination, gravity-feed airbrush designed for quick changes of custom mixed colors
- The slotted cavity (1/32 oz) design makes for easy clean up and more efficient paint flow
- Ideal for nail and beauty applications

Iwata Revolution BR — R 2500

- The funnel design of the cup (1/16 oz) makes for easy clean up and more efficient paint flow

Ideal for nail and beauty applications

- A 0.5 mm nozzle/needle combination, gravity-feed airbrush designed for quick changes of custom mixed colors
- Versatile for moderate detail to background spraying
- Perfect for general-purpose art-and-craft projects, as well as model-railroad detailing, R/C car bodies, plastic kits and automotive painting

Iwata Revolution SAR (Single-Action) — R 1000

- 0.5 mm nozzle/needle combination
- Built with the same quality and performance as the dual-action airbrush
- Perfect for those seeking high performance in a single-action design



Iwata Revolution HP-TR1 0.3 mm Nozzle - R 5000 Iwata Revolution HP-TR2 0.5 mm Nozzle - R 5500

• Unique pistol trigger that is comfortable and smooth

- Featuring the Pistol Grip Filter, your last defense against moisture and 1/3 oz (TR1) or 1/2 oz (TR2) side-mount color cup
- Dual-action for full control over paint and spray

- A 03 mm nozzle/needle combination, gravity-feed airbrush designed for quick changes of custom mixed colors

Iwata Revolution CR - R 4500

- A breakthrough in single-action airbrush design





High-Performance

Assembly Even at Revolution's value price, you get the same lwata quality and performance. Each nozzle is precisely made on the industry's most sophisticated machinery. They are hand-tested to ensure accurate control and fine atomization of the spray, and they are self-sealing, which eliminates the need for messy sealers. Unlike conventional brass nozzles, steel alloys are more durable and resist damage from harsh chemicals.





Kustom painting takes pole position! The Iwata Kustom Series shines in atomizing solvent-based paints. With PTFE packing, large cups, pre-set handles and taller triggers these airbrushes distinguish themselves as Kustom.





TH Spray P

HRHTH STATANE BY

Unique

system

high-precision


fan-pattern

spray-head

The Ultimate Kustom Airbrush Kit by Iwata — К 9900

Truly for professionals only, the complete set of five Kustom Series airbrushes available in a single case! This portable and compact aluminum attache' will make even the most fervent airbrush enthusiast green with envy. Imagine the impression you will create during your next project when you arrive with the ultimate set of tools. Now there is no doubt that you mean business - fame and fortune await!

- All five Kustom Series airbrushes
- Five Pistol-Grip Filters (F A450)
- Five quick disconnect (QD) male fittings
- One quick disconnect (QD) female fitting
- One braided air hose
- Owner's guide
- Kewl kustom case



PARTY PROPERTY.

COLUMN TWO IS NOT

iwata

WATE BUILDING

hand-tuned, hand-adjusted performance.

• Large, 1/2 oz (14 ml) gravity fluid cup

• MAC Valve for precise air pressure control

• PTFE needle packings

• Includes Pistol-Grip Moisture Filter (F A450)

Kustom Hi-Line CH Airbrush — K 9100

- 0.30 mm nozzle
- Large, 1/2 oz (14 ml) gravity fluid cup

 - MAC Valve for precise air-pressure control
 - PTFE needle packings
 - Includes Pistol-Grip Moisture Filter (F A450)

- 0.30 mm nozzle
- Spray-gun trigger design
- PTFE needle packings
- Includes Pistol-Grip Moisture Filter (F A450)

Iwata Kustom HP-TH — K 9200

The first airbrush to create a fan-patterned spray, the TH stands alone among its peers. Triggering your imagination for auto-body touch-up and Kustom painting, the Kustom TH delivers unprecedented control of a fan pattern with a minimum of overspray, giving it a unique advantage over mini touch-up guns. Great for small areas such as chip repair, fender welds, door jams and other hard-to-reach areas.

- 0.50 mm nozzle and needle combination
- MAC Valve (Micro Air Control)
- "Fan-Patterned" air cap (fan pattern requires compressor with at least 1.2 cfm)
- "Round-Patterned" air cap
- PTFE needle packings
- Large, 1/2 oz (14 ml) removable gravity-feed fluid cup
- Spray-gun trigger design
- Includes Pistol-Grip Moisture Filter (F A450)

Kustom Eclipse CS Airbrush — K 9300

The workhorse of the Kustom line, the CS features a large general-purpose nozzle/needle combination. Still maintaining fine-line control, the CS creates wide background sprays with fine atomization and control. Designed to spray metallic, pearlescent and base-coat paints.

- 0.35 mm nozzle
- Large, 1/2 oz (14 ml) gravity fluid cup
- PTFE needle packings



Kustom Custom Micron CM Airbrush — K 9000

- The mac daddy of all airbrushes, the Kustom CM is framed around the Iwata Custom Micron airbrush. The Kustom CM airbrush provides extreme control of ultra fine-line spray, silky smooth atomization and ultimate paint-flow control with
- 0.23 mm nozzle with custom "Matched Head System"
- Taller trigger for extreme control of trigger action and paint flow

A preferred airbrush for users who need ultimate control of fine-line work and medium background spraying, the Kustom CH boasts a MAC Valve that supplies precise air control to the head of the airbrush for ultimate control.

- Taller trigger for extreme control of trigger action and paint flow

Kustom Revolution TR Airbrush — K 9400

Triggering the passion of spray-gun users, the TR airbrush proves easy to use. The long trigger provides commanding control of the airbrush spray.

• Large, 3/4 oz (21 ml) removable gravity-feed fluid cup

• Taller trigger for extreme control of trigger action and paint flow

• Includes Pistol-Grip Moisture Filter (F A450)





Pistol-Grip Filter INCLUDED

Attaching directly onto the airbrush, the Pistol-Grip Filter is the final defense to deliver clean, dry air to your airbrush. Miniature in size, the super-fine, 5-micron filter element performs like a full-size filter separator.

The clear filter bowl allows a visual inspection of built-up moisture and is evacuated through a spring-loaded release valve – without taking the filter off the airbrush.

Comfortable in the hand, the Pistol-Grip Filter acts as a handle on the airbrush to relieve muscle tension.



iwata **SPRAY GUNS**

From Moderate to Mammoth Projects

Whether you're a fine artist, production artist or a body-shop painter, Iwata has a spray gun for your every need. Anest Iwata, the world leader in industrial spray-gun technology, offers a complete selection of conventional and HVLP models. These guns are ideally suited for spraying gesso, varnishing paintings, murals, backgrounds, custom automotive painting, rendering signs or whatever broad surfaces need to be covered. Spray high-viscosity paints - including metallics - with ease.

Anest Iwata RG-3 Spray Gun

- RG-3 miniature, gravity/side-feed spray gun is the updated version of the popular RG-2 gun
- With the spray pattern the same as the RG-2, the major difference is the integrated cartridge-style "air-valve" set
- Includes fan pattern cap (round pattern cap sold separately)
- The air-valve set can be removed like a cartridge, serviced outside the gun and easily placed back into the gun body, making it more reliable and easier to maintain
- Produces remarkable atomization with precise control of the spray pattern
- Its 4 oz (110 ml) stainless-steel gravity cup is side-mounted and rotates, allowing for spraying horizontally, vertically or underneath surfaces
- Unlike siphon-feed guns, this gravity-feed cup will work with small amounts of paint without spitting
- Ideal for touch-up or custom automotive and motorcycle painting, illustration background spraying, large studio work, murals and tanning
- Spray pattern is from 1/8" to 2-1/2" (0.3 cm to 6.3 cm)

Anest Iwata LPH-50 Spray Gun

- Miniature, gravity/side-feed spray gun is a full-featured HVLP gun with spray characteristics similar to Iwata's popular RG-3 gun
- Using only 1.8 cfm at 13 psi, this low-air-consumption gun provides high atomization with precise control of the spray pattern and a minimum of overspray
- Features adjustable spray pattern from round to full-fan shape
- A stainless-steel nozzle, paint passage and heat-tempered needle ensure long-lasting, peak-performance spraying
- Uses the reliable and easy-to-service cartridge-style "air-valve" set, which can be serviced outside the gun and easily placed back into the gun body
- Its 4 oz (110 ml) stainless-steel gravity cup is side-mounted and rotates, allowing for spraying horizontally, vertically or underneath surfaces
- Unlike siphon-feed guns, this gravity-feed cup will work with small amounts of paint without spitting
- Ideal for touch-up or custom automotive and motorcycle painting, illustration background spraying, large studio work and murals
- Spray pattern is from 1/8" to 2-1/2" (0.3 cm to 6.3 cm)

LPH-80 Spray Gun

- Miniature, center-post gravity-feed spray gun is a full-featured HVLP gun with spray characteristics similar to Iwata's LPH-50 with its optional spray pattern ranging from 1.6 inch round pattern to a full 5.5 inch fan pattern (requires 1.2 nozzle conversion for 5.5 inch fan pattern)
- Using only 1.8 cfm at 13 psi, this low-air-consumption gun provides high atomization with precise control of the spray pattern and a minimum of overspray
- Features adjustable spray pattern from round to full-fan shape
- A stainless-steel nozzle, paint passage and heat-tempered needle ensure long-lasting, peak-performance spraving
- Uses the reliable and easy-to-service cartridge-style "air-valve" set, which can be serviced outside the gun and easily placed back into the gun body
- Unlike siphon-feed guns, this gravity-feed, center mount cup will work with small amounts of paint without spitting
- Ideal for touch-up or custom automotive and motorcycle painting, illustration background spraying, large studio work and murals
- Spray pattern is from 1/8" to 2-1/2" (0.3 cm to 6.4 cm) up to 5.5 inch (14 cm) with optional conversion





Anest Iwata Super Nova LS-400 Spray Gun

- Designed by Pininfarina, the slim ergonomic grip helps distribute weight and balance through the wrist, reducing the risk of repetitive strains
- Responsive trigger action gives the painter stable air-flow control during application - accurate air pressure can be set with either the air stroke or the fluid stroke
- Designed for applying any type of material, solvent-borne or waterborne
- Delivers a consistent droplet size when atomizing
- Larger thread pattern of the air cap facilitate quick removal and refitting after cleaning
- Cup angle design guarantees perfect balance regardless of chosen cup size

Anest Iwata Century Series Spray Guns:

- Stainless-steel paint passages

- PTFE needle and air-valve packing cartridges for easy maintenance and adjustment • LPH-101 and -400 use a Twilight Chrome body for easy paint cleaning and maintenance • Compact body design for lightweight, easy-to-handle characteristics • LPH Spray Guns (HVLP technology) feature breakthrough technology for high-atomization spray



Anest Iwata Century Series W-101 / LPH-101 Side-Mounted, Gravity-Feed Spray Gun

- Capable of handling viscous materials while still producing a smooth, finely atomized sprav
- Since its gravity-feed cup rotates, it allows for more flexibility in spraying horizontally, vertically or underneath spray applications
- and murals
- W-101 spray pattern up to 4" (10 cm)
- LPH-101 spray pattern up to 8" (20 cm)

Anest Iwata Century Series W-400 / LPH-400 Centerpost Gravity-Feed Spray Gun

- The backbone of the Century Series spray gun line
- Gravity-feed design provides for easy clean up, ultimate reliability and superior atomization • Gravity-feed cups also ensure 100% material usage and can function with only a thimble
- full of paint
- Originally used for automotive refinishing applications, the 400 series has since become a favorite with muralists and fine artists
- Especially suited for clear-coating and base-coating
- Spray patterns up to 12" (30 cm)







- Great for automotive clear-coating and touch-up, large studio work, gesso coatings





What's an Anest Iwata HVLP **Spray Gun?** HVLP is a designation for a HIGH volume, LOW pressure spray gun. An HVLP spray gun must have less than 10 psig at the nozzle cap. This means very little overspray will be produced, saving on paint cost and environmental hazards. Anest Iwata's innovative HVLP technology results in a silky-smooth, highly atomized finish.

Anest Iwata HVLP spray guns require a 1/4" spray gun hose (BT 050) and a 2.5 HP compressor or larger to operate at their peak performance.

THE BEST AIRBRUSH FOR THE FIRST TIME USER!

for iwata

Start airbrushing now with the NEO Series, only from Iwata. The NEO Series are versatile, value-priced airbrushes that can be used with a variety of different paints and mediums. Plus they're easy to use and easy to clean.

Iwata designed the NEO Series airbrushes to perform well at lower air pressures when used with smaller air compressors. Iwata backs the NEO Series airbrushes with an unprecedented five-year warranty.

CHOOSE THE IWATA NEO AND START AIRBRUSHING NOW!

TRN1 NEO For Iwata — N 5500 **Gravity-Feed Trigger Airbrush**

• Easy to use and minimizes hand fatigue during extended use.

- Features a 0.35-mm needle and nozzle combination for finer detail spraying and medium-sized spray patterns.
- Includes interchangeable large 1/3 oz. (10cc) and medium 1/16 oz. (2cc) cups designed with a funnel shape, which makes for easy clean-up and more efficient paint flow.
- Pre-set handle to help control paint flow

TRN2 NEO For Iwata — N 5000 **Side-Feed Trigger Airbrush**

- Easy to use and minimizes hand fatigue during extended use.
- Features a 0.5-mm needle and nozzle combination for high-performance, general-purpose, high-paint flow spraying and wider spray patterns.
- Includes a 1/4 oz. (7cc) and 1/2 oz. (15cc) gravity side-feed cups and a 1 oz. (30cc) siphon-feed bottle. (Also compatible with other sizes of Big Mouth Bottles and Iwata bottles.)
- Pre-set handle to help control paint flow

• Includes a 1 oz Big Mouth Bottle (Also compatible with other sizes of Big Mouth Bottles and Iwata bottles.)

NEO Air for Iwata Item #IS-30

Great for make-up, hobbies and cake decorating. Works with most gravity-feed airbrushes. Features

- Compact, portable, miniature air compressor
- Weighs less than a pound!
- Working pressure from 1 PSI to 15 PSI
- On/off and 3-speed control button
- Airbrush holder
- Air hose
- 100V—>240V power supply





22



CN NEO For Iwata — N 4500 **Gravity-Feed Dual-Action Airbrush**

• Features a unique 0.35 mm needle and nozzle combination for finer detail spraying and medium-sized spray patterns

• Includes interchangeable large (1/3 oz) and medium (1/16 oz) cups designed with a funnel shape, which makes for easy clean-up and more efficient paint flow (Airbrush will hold 1/32 oz without a cup attached)



BCN NEO For Iwata — N 2000 Siphon-Feed Dual-Action Airbrush

• Features a 0.5 mm needle and nozzle combination for high-performance, general-purpose, high-paint-flow spraying and wider spray patterns

for iwata

Technical Specifications

CFM: 0.37 CFM@ open flow (10.5 LPM) PSI: 1-15 psi max. pressure Weight: 0.95 Pounds (0.43 kgs)









All NEO for Iwata airbrushes are Warranted against all manufacturing defects of material and manufacture or workmanship for a period of FIVE years from the date of purchase.

This warranty does not cover fluid needles or fluid nozzles since these parts need to be replaced occasionally due to normal wear. Any other part or material that is or becomes defective so as not to be usable within this period will be repaired or replaced. This warranty does not cover damage caused by negligence or airbrushes that have been altered or abused in any way.

Call or email Iwata-Medea before returning an airbrush for the appropriate procedure for warranty repairs.

ivatastudio series COMPRESSORS

Sought After Features at an Affordable Price

Available for the beginning or casual airbrush user, Iwata Studio Series Compressors utilize the latest technology to fulfill your every airbrushing need. Powerful, compact and remarkably quiet, these reliable compressors, with oil-less piston motors, are low maintenance and affordably priced, meaning artists can now spray a variety of different mediums without compromise.

Iwata Studio Series products are built with Iwata best-guality assurances and specifically engineered for use by creative people. It has never been easier to start with Iwata since all Studio Series Compressors are sold complete with air hoses and an adapter to fit any airbrush.

Ninia Jet Item #IS-35

Compact Reliability: The Ninja Jet compressor proves ideal for the occasional and professional artist doing low PSI airbrush applications. It's compact and reliable.

Features

- Zero-maintenance, oil-less piston air compressor
- Working pressure from 1 PSI to 18 PSI
- Adjustable pressure regulator
- Coiled air hose fits Iwata airbrushes
- On/off switch
- Size: 6.5 x 6.25 x 3.25 in. (16.5 x 15.9 x 8.3 cm)

Technical Specifications Hp: 1/12 Hp CFM: 0.25-.40 CFM@open flow Voltage: 110V/60hz PSI: 1-18 PSI max. pressure Shipping Weight: 5.9 Pounds





Silver Jet Item #IS-50

Compact Reliability: The Silver Jet compressor proves ideal for the occasional and professional artist doing low PSI airbrush applications. It's compact, reliable and quiet.

Features

- Zero-maintenance, oil-less piston air compressor
- Working pressure from 1 PSI to 18 PSI
- Includes the Iwata Pistol-Grip Filter
- Special cord wrap for easy storage
- Air-pressure gauge on unit
- Coiled air hose fits Iwata airbrushes
- On/off switch
- Size: 6 x 6 x 6 in. (15.4 x 15.4 x 15.4 cm)

Technical Specifications

Hp: 1/10 Hp CFM: 0.33 CFM@open flow Voltage: 110V/60hz PSI: 1-18 PSI max. pressure Shipping Weight: 6.3 Pounds



Airbrush not included

Sprint Jet Item #IS-800

Instantly Powerful: The Sprint Jet compressor proves ideal for the occasional and professional artist doing general airbrush applications. It's powerful, compact, reliable and quiet.

Features

- Zero-maintenance, oil-less piston
- air compressor • Moisture filter also prevents pulsation
- Mounted air-pressure gauge • Bleed valve airflow adjustment to
- lower air pressure
- Working pressure from 1 psi to 35 psi
- High-strength polyurethane hose fits Iwata airbrushes
- On/off switch
- Size: 10 x 7 x 6 in. (25 x 18 x 16 cm) Sprint Jet Power

Technical Specifications

Hp: 1/8 Hp CFM: 0.64 CFM@open flow Voltage: 110V/60hz PSI: 1-35 PSI max. pressure Shipping Weight: 8 Pounds

Smart Jet Item #IS-850

Intelligent Power: Featuring Iwata's Smart Technology, the Smart Jet compressor is perfect for the occasional and professional artist doing general airbrush applications. It's powerful, compact, reliable and quiet. Features ompresso

- Zero-maintenance, oil-less piston
- air compressor
- Extra hose for enhanced
- moisture separation
- Moisture filter also prevents pulsation
- Mounted air pressure gauge Bleed valve airflow adjustment to
- lower air pressure
- High-strength polyurethane hose fits lwata airbrushes
- On/off switch
- Built-in airbrush holder
- Size: 10 x 7 x 6 in. (25 x 18 x 16 cm) Smart Jet Technology

Technical Specifications Hp: 1/8 Hp CFM: 0.64 CFM@open flow Voltage: 110V/60hz PSI: 1-35 PSI max. pressure Shipping Weight: 8 Pounds











- **Smart Jet Technology** Compressor shuts itsel off automatically when not in use
- Less heat-related moisture build-up
- Produces full-capacity air on demand
- Reduces running time
- Less motor wear means longer compressor life
- Inherently quieter in any environment



Sprint Jet Power

- Zero-maintenance, oil-less piston compressor
- Powerful 1/8-hp motor



2x Sprint Jet Power • Zero-maintenance, oil-less DUAL piston compressor

Powerful 1/6-hp motor



2x Power Jet Speed • Runs at twice the RPMs of the Power Jet

Smart Jet Pro Item #IS-875

Intelligent Power: Featuring Iwata's Smart Technology, the Smart Jet Pro compressor is perfect for the occasional and professional artist doing general airbrush applications. It's powerful, compact, reliable and quiet

Features

- Zero-maintenance, oil-less piston air compressor
- Case-mounted air regulator / moisture-filter
- Air regulator for precise air-pressure adjustment
- Strong protective outer case • High-strength polyurethane hose
- fits Iwata airbrushes • On/off switch
- Built-in airbrush holder
- Size: 10 x 7 x 6 in. (25 x 18 x 16 cm)
- Smart Jet Technology

Technical Specifications Hp: 1/8 Hp CFM: 0.64 CFM@open flow Voltage: 110V/60hz PSI: 1-35 PSI max. pressure Shipping Weight: 14 Pounds





Power Jet Pro Item #15-975

Remarkable Power: Featuring the same powerful twin-pump as the Power Jet, the Power Jet Pro compressor is equipped with dual-air pressure regulators for precise adjustment of airflow to two individual workstations. Built with Iwata's Smart Technology and a 2 liter tank reservoir, the Power Jet Pro is compact in size but delivers all the power necessary for use with the high paint-flow lwata Eclipse airbrush and Eclipse G6 pistol-grip airbrush-gun. Reasonably priced, the Power Jet Pro compressor is the most versatile and feature rich compressor in the Iwata Studio Series line.

Features

- Zero-maintenance, oil-less DUAL piston air compressor
- 2 liter air storage tank, for spraying at higher
- air pressures and maximum moisture separation • Zero pulsation at all air pressures
- DUAL Adjustable pressure regulators / moisture-filter
- DUAL Quick disconnect ports
- DUAL Built-in airbrush holders
- Strong protective outer case
- Size: 13 x 9 x 7 in. (33 x 23 x 18 cm) • Smart Jet Technology and 2X Sprint Jet Power

Technical Specifications

Hp: 1/6 Hp CFM: 1.2 CFM@open flow Voltage: 110V/60hz PSI: 1-60 PSI max. pressure Shipping Weight: 26.5 Pounds



Power Jet Life Item #IS-925

Remarkable Power: The Power Jet Lite compressor delivers twice the Sprint Power in a compact and portable design. Built with Iwata's Smart Technology, it automatically shuts off the compressor when not in use. Economically priced, the Power let Lite doesn't have a tank reservoir, yet delivers all the power necessary for use with the high paint-flow lwata Eclipse and Eclipse G6 Pistol Grip airbrush.

Features

- Zero-maintenance, oil-less DUAL piston air compressor
- Case-mounted air regulator / moisture-filter
- Air regulator for precise air-pressure adjustment
- Strong protective outer case
- High-strength polyurethane hose fits Iwata airbrushes
- On/off switch
- Built-in airbrush holder
- Size: 10.5 x 12 x 6 in. (26.5 x 31 x 15.5 cm)
- Smart Jet Technology and 2X Sprint Jet Power

Technical Specifications Hp: 1/6 Hp CFM: 1.2 CFM@open flow Voltage: 110V/60hz PSI: 1-60 PSI max. pressure Shipping Weight: 17.5 Pounds





Power Jet Item #IS-900

Remarkable Power: The Power Jet compressor delivers twice the Sprint Power and Smart Technology. Engineered with a large capacity air storage tank, it's an excellent compressor for the occasional or professional airbrush user doing general or extended airbrush applications at low or higher air pressures. The Power Jet has all the features of a high-end professional compressor, yet is surprisingly affordable.

Features

- Zero-maintenance, oil-less DUAL piston air compressor
- 3.5 liter air storage tank, for spraying at higher pressures and maximum moisture separation
- Zero pulsation at all air pressures
- Case-mounted air regulator / moisture-filter
- Air regulator for precise air-pressure adjustment
- Strong protective outer case • High-strength braided nylon covered hose fits all
- Iwata airbrushes
- On/off switch
- Size: 16 x 13 x 7 in. (41 x 33 x 18 cm) • Smart Jet Technology and 2X Sprint Jet Power

Technical Specifications Hp: 1/6 Hp Tank Size: 3.5 liter (0.9 Gallons) CFM: 1.2 CFM@open flow Voltage: 110V/60hz PSI: 1-60 PSI max. pressure Shipping Weight: 28 Pounds













Maxx Jet Item #IS-1000

Maximum Speed: The Maxx let compressor delivers twice the RPMs of the Power let in a portable design. Now you can power lwata's Eclipse G3, G5 and G6 (plus light use with the RG-3) and take your art on the road.

Features

- Zero-maintenance, oil-less two pole motor air compressor
- Case-mounted air regulator / moisture-filter
- Dual manifold air regulator with airbrush and spray gun holders
- 2.5 liter air storage tank and internal cooling fan
- Strong, protective travel case with wheels and retractable handle
- Gear storage galore
- Two braided air hoses for an airbrush and a spray gun • On/off switch
- Size: 23 x 13 x 14 in. (58.4 x 33 x 35.6 cm) • 2X Power Jet Speed - Twice the RPMs of the Power Jet

Technical Specifications

Hp: 1/6 Hp CFM: 1.31 CFM@open flow Voltage: 110V/60hz PSI: 1-60 PSI max. pressure Shipping Weight: 40 Pounds Unpacked Weight: 33 Pounds

Convenient Airbrush, Spray Gun

and Regulator Holders



iwata studio series



Secure Latch for

Top Access



Maxx Jet Expansion Tray Item #IS TRAY

Sold separately, the Maxx Jet Expansion Tray fits onto the Maxx Jet Compressor giving you another level of storage for more of your airbrush accessories.

| Retractable Handle for Portability | Secure Latch for Motor Access | |
|---|----------------------------------|--------------------------------|
| Air Intake Filter | Front Legs | One Front Removable Drawer |
| | Wheels for Portability | |
| Air Regulator Output with On/Off Switch and Detachable Power Cord (10 ft) | 1/0 | 5 Hp Oil-less, o Pole Motor |

SMART JET PLUS TUBULAR COMPRESSOR Item #IS 875HT

Features

- · Compressor shuts itself off automatically when not in use
- · Zero-maintenance, oil-less piston air compressor
- · Built-in airbrush holder
- · Air Regulator and Gauge for precise air pressure adjustment
- · Air tank (0.45 liter) inside the handle
- · High-strength braided nylon covered hose fits all Iwata airbrushes
- · Size: 12 x 6.75 x 11 in. (30 x 17 x 28 cm)
- · On/off switch

Works Great With:

- Eclipse BCS (40 psi)
- Kustom TH (40 psi fan/round cap)
- RG-3 (40 psi round cap)
- Eclipse G3, G5 and G6 (42-44 psi)

Technical Specifications

Hp: 1/6 Hp CFM: .81 CFM@open flow Tank Size: 0.45 liter Voltage: 110V/60hz PSI: 1-60 PSI max. pressure Shipping Weight: 13 Pounds



POWER JET PLUS TUBULAR COMPRESSOR Item #IS 925HT

- · Compressor shuts itself off automatically when not in use
- · Zero-maintenance, oil-less piston air compressor
- Built-in spray gun holder
- · Air Regulator and Gauge for precise air pressure adjustment
- · Air tank (0.5 liter) inside the handle
- · High-strength braided nylon covered hose fits all Iwata airbrushes
- · Two built-in cooling fans
- Size: 13 x 7 x 11 in. (33 x 18 x 28 cm)
- · Smart Technology and 2x Sprint Jet Power
- · On/off switch

Works Great With:

- Eclipse BCS (50 psi)
- Kustom TH (50 psi fan/round cap)
- RG-3 (40 psi round cap / 20 psi fan cap) • Eclipse G3, G5 and G6 (42-44 psi)
- LPH 80 (30 psi)
- W-101 (18 psi)

Technical Specifications Hp: 1/4 Hp CFM: 1.4 CFM@open flow Tank Size: 0.5 liter Voltage: 110V/60hz PSI: 1-60 PSI max. pressure Shipping Weight: 17 Pounds



Tank Pressure Gauge and

Internal Cooling Fan

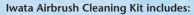






"These are the same tools I use to get airbrushes clean and pristine."

Kirk Lybecker Iwata Technical Services



Medea Super Lube

Made without Silicone, a small drop will keep

your airbrush parts

moving smoothly.





Iwata Nozzle Wrench

Remove or tighten your nozzle without damage. Fits

all Iwata and NEO airbrushes except

Iwata Eclipse Series and the NEO TRN2 Side-Feed Trigger Airbrush

Illustrated Instructions Step-by-step process using these unique tools to get your airbrush clean and pristine.





Cleaning Kit



Iwata LED Magnifier

Inspect airbrush parts at 30X/60X with white

and blue LED lights.

12 Count Pouch Featuring Medea Airbrush Cleaner, Studio Wipes wipe away paint from your airbrush or needle and keep your work surface clean.

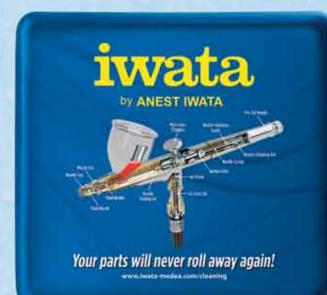


Sturdy Iwata Case With Latch And Hang Loop Keep all your cleaning tools in one convenient case.

1 oz Bottle of

Medea Airbrush Cleaner Fast-acting and ready-to-use for airbrushes and

most surfaces.





Iwata Raised Ridge Airbrush Cleaning Mat

- With its unique raised edge, your parts will never roll away again!
- Take apart and reassemble your airbrush on a large, safe and soft surface
- Non-skid backing
- 11.75 x 10.75 in
- PN: CL 200
















For more information visit iwata-medea.com/cleaning

Medea Airbrush Cleaner

• A mild, general-purpose cleaner, great for cleaning any airbrush or any artist tools where acrylics, watercolors, gouache, inks or dyes are used

• Works well on all models of airbrushes, synthetic and natural-haired paint brushes, and is excellent for use in the ultrasonic cleaning of technical pens

• Environmentally safe and ready to use

• Available in 4 oz, 8 oz, 16 oz and 32 oz sizes

Medea Airbrush Cleaner with invertible 360 Nozzle

• The invertible 360 Nozzle releases Medea Airbrush Cleaner in a solid stream or a fine spray right-side up or upside down for airbrushes, work surfaces and studio tools

• Use the powerful stream setting to quickly flush and rinse the airbrush cup, fluid cavity or siphon joint

• Use the spray setting for cleaning art materials, airbrush bodies, work surfaces and studio tools

16 oz PN: 6 360 16

Airbrush Cleaning Kit Refill Pack

• Stock up on the unique tools from the lwata Airbrush Cleaning Kit to keep your airbrush clean and pristine!

PN: CL 150

Contains: illlustrated instructions, Artool Studio Wipes 12 count pouch, 50 pipe cleaners, three extra small cleaning brushes and 1 oz bottle of Medea Airbrush Cleaner

Artool Studio Wipes

• Contains Medea Airbrush Cleaner

• Cleans art materials, work surfaces, airbrushes and studio tools

Available in 80 count tub (PN: 6 600 80) and 12 pack pouch (PN: 6 600 12)



CLEAN YOUR AIRBRUSH LIKE A PRO...



Scan with QR app for more cleaning products, information and video





Airbrush Accessories

All the extras you need to make your creative work look exceptional

AIR-PORT

AIRBRUSH WORK STATION

The AIR-PORT[™] AIRBRUSH WORK STATION provides a simple and convenient way to keep you organized. Easily

anywhere you work or bolt it to a desired location for

permanent mounting. Made of solid 18-gauge steel construction with a powder-coated finish, the AIR-PORT™ holds three airbrushes and all your airbrushing supplies,

so you can keep focused on your work.

Size: 9 x 5 x 2.5 in Weight: 4 Pounds

PN: KJ 200

mount your AIR-PORT[™] with its sturdy mounting magnets

BY KARAJEN CORP.





BY KARAJEN CORP.

The AIR-PORT HANGER[™] will hang most styles of airbrushes. Its adjustable hanging positions accommodate for the most varying types of airbrush shapes and feed types. The AIR-PORT HANGER™ is constructed of solid 18-gauge steel for long-lasting durability. It will attach securely to most metal surfaces by its powerful mounting magnet, or it can be bolted permanently to any work area.

PN: KJ 100



ADJUSTABLE SLIDING ARMS ACCOMMODATE VARIOUS AIRBRUSH STYLES

> THESE KARAJEN PRODUCTS ARE AVAILABLE EXCLUSIVELY THROUGH IWATA-MEDEA. AIRBRUSH AND ACCESSORIES NOT INCLUDED.



Pistol-Grip Filter

Attaching directly onto the airbrush, the Iwata-Medea Pistol-Grip Filter is the final defense to deliver clean, dry air to your airbrush. Miniature in size, the super-fine, 5-micron filter element performs like a full-size filter separator.

The clear filter bowl allows a visual inspection of built-up moisture and is evacuated through a spring-loaded release valve - without taking the filter off the airbrush.

Comfortable in the hand, the Pistol-Grip Filter acts as a handle on the airbrush to relieve muscle tension.

PN: F A450



External MAC Valve Infinite control of airflow at the airbrush

- Spray a coarse stippling effect to full atomization with a quick turn
- For fine line or detail work, adjust to create optimum airflow for maximum control of paint output
- Fully open the External MAC Valve and quickly clean the airbrush during color changes or for wide background spraying Fits all Iwata airbrushes

PN: K 250



Fits These Iwata Airbrushes:

- Kustom TH
- Kustom TR
- Revolution TR1
- Revolution TR2

PN: K 200







All Iwata Big Mouth Airbrush Bottle Caps will fit most popular brands of paint.





Crystal Clear Jars and Cylinder Bottle Sets

• Designed for water-based paint, these bottles reveal the actual color in the bottle

Available with No-Rust or Fast-Blast Caps

Side-Feed Bottles, Siphonand Gravity-Feed Cups

- Add versatility to any side-feed Iwata airbrush with these bottles and cups
- Fits models HP-SB Plus, CM-SB, Eclipse-SBS



No-Rust Caps

- No-rust plastic caps are solvent-proof
- No gasket means no deterioration and less parts for fewer hassles
- Available in sizes 20 mm, 24 mm and 38 mm

Fast-Blast Caps

- Straight, one-piece paint-passage tube ensures easy cleaning and is leak-proof
- All plastic construction means no rust and that it's solvent-proof
- No gasket guarantees against deterioration
- Friction-fit joint securely holds bottle to airbrush

Medea Super Lube

- Non-toxic and no silicone
- Can be used on all moving parts of an airbrush
- Use on the main lever, needle packing and valve-piston packing to keep them moving smoothly
- Apply in the needle cap and on the needle to enhance paint flow and prevent tip drying
- A must for any airbrush user

PN: 015 001

Iwata Table-Top **Cleaning Station**

- No overspray while cleaning your airbrush
- Easy to clean container
- Convenient and portable
- Easy to change filter (NAC 211)


PN: NAC 201

PN: AH 250





- **Pre-Set Adjustable Handles**
- Great for adjusting to the perfect working spray width
- Limit the amount of needle travel, allowing for greater control of the airbrush
- Ideal for students getting started or for professionals where the finest control of spray is needed
- · Adjustment screw is finely threaded, allowing for precise fine tuned control
- Handles available for all Iwata airbrushes, except the Revolution SAR



- Can replace the needle cap on most Iwata airbrushes
- Decreases paint build-up on the needle and in the nozzle cap, eliminating spitting
- Shorter length allows for finer detail work while still protecting the needle

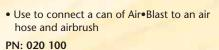
Moisture Filters and Regulators Essential for optimizing the performance

- of both the compressor and the airbrush
- Attach either directly to the air source or can be placed inline between two air hoses
- A high-guality 5-micron filter is used to remove any potential moisture particles
- Comes with PTFE Tape and male/female or male/male adaptors



Air•Blast Canned Air Ozone-safe, ultra-pure and non-toxic Nonflammable and odor-free PN: 020 014

Air•Blast Valve



Iwata Nozzle Wrench

- Remove or tighten your nozzle without damage
- Fits all Iwata and NEO airbrushes except Iwata Eclipse Series and the NEO TRN2 Side-Feed Trigger Airbrush PN: CL NW1



Iwata LED Magnifier • See parts up close at 30X/60X • White and blue LED lights PN: CL MG1

Quick Disconnect Adaptors

Air Hose Adaptors

conversion of most other

• Screw onto each Iwata airbrush and are use in conjunction with the quick disconnect set on the air hose

Multiple-Valve Assemblies

• 2- and 3-way valve assemblies are ideal for splitting air from a single air

source into multiple gun setups

• Can be purchased separately for

1/4" Threaded Fittings

regulators and multiple valve

assemblies to air source

Quick Disconnect

• Quick Disconnect fittings and

Thread Sealant Tape

• PTFE tape for sealing threads on all

threaded fittings, 1/2" x 260"

• Versatile air hose adaptors allow

manufacturers' airbrush hoses

to be used with Iwata airbrushes

adaptors are used for convenient

disconnecting of air hoses from

65 Original Threaded

air source

PN: 012 012

Male and female threaded fittings

are used for connecting air hoses,

• Valves are leak-proof

custom set-ups


 Allows for the convenient use of multiple Iwata airbrushes with one air hose

Quick Disconnect Sets

- Allow versatile use of multiple airbrushes with one air source and hose • Completely shuts off airflow
- when disconnected Screws onto all Iwata air hoses
- and airbrushes
- With its quick-release action, changing airbrushes is fast and easy
- Rated for air pressures up to 120 psi

by Pamela Shanteau

business for over 30 years.



- Foreword by Craig Fraser
- 160 pages includes glossy photos and examples of work
- A must-have for anyone
- interested in custom painting
- Hardbound cover



The Ultimate Airbrush Handbook by Pamela Shanteau

The Ultimate Airbrush Handbook covers every imaginable airbrush application and presents basic information on equipment and mediums, airbrush operation, essential exercises, studio setup and how to develop original source material — all in an easy-to-understand style and format accessible even to beginners. Also featured are special demonstrations by such airbrush luminaries as A.D. Cook, Sheri Hoeger, Kirk "The Dashing Duffer" Lybecker, Andrea Mistretta, Mark Rush and Richard Sturdevant. Experienced airbrushers who have — or who want to start — their own businesses will appreciate the wealth of tips, tricks and techniques that are revealed throughout.

PN: VT 040

PN: VT 050

Available where Iwata, Medea and Artool products are sold!

Introduction to Airbrushing "Flames" with Pamela Shanteau Approx Run Time: 120 min - PN: VT 010 VHS // VT 010 DVD

Learn how to make flames step-by-step from master airbrusher, Pamela Get started with a basic understanding of airbrushes, compressors and related Shanteau. Pamela shows you the equipment you need and how to use accessories and learn the basics of airbrush operation and maintenance. This DVD will get you ready for doing custom paint work. it. Correct uses of tape and masking are explained in detail.

Automotive Mural and Masking Techniques with Pamela Shanteau

Approx Run Time: 106 min - PN: VT 020 VHS // VT 020 DVD

This video explains Pamela Shanteau's masking methods, paint surface preparation and materials for painting on automobiles, along with freehand techniques for professional looking results.

Motorcycle Gas Tank Airbrushing with Pamela Shanteau Approx Run Time: 120 min - PN: VT 030 VHS // VT 030 DVD

Pamela Shanteau covers step-by-step, all aspects needed to design and paint motorcycle gas tanks. The artist reveals the contents of her "toolbox" as she paints an image of a Native American on a motorcycle gas tank.

CALIFORNIA PROP 65 WARNING: Certain products identified with this symbol and other reproductive harm. 🖫 CALIFORNIA PROP 65 WARNING: Certain products identified with this symbol and offered for sale in this catalog contain



Instructional books and how-to videos that teach you the expert strategies and secret tips to make your creative works look exceptional.

Custom Automotive & Motorcycle Airbrushing 101

Get inspired to paint like a pro with the definitive guide to custom auto painting.

Whether you're just starting or you've been painting like a pro for years, there's something to be learned on every page of this detailed, step-by-step book that was written by an artist who has survived and thrived in the

Full-color professional photographs of the essential tools of the trade along with inspiring masterworks, glossary and troubleshooting guide are included. The assorted tips and words of wisdom sprinkled throughout provide the pointers to not only boost your reputation, but to also save you time and money at every step.

You'll discover how to paint an intricate coyote skull on a muscular motorcycle, a tricky Ace of Spades Skeleton and a Tiger Bike that comes alive on the pavement. The book concludes by brilliantly showing how the artist created her impressive Draco Dragon from start to finish in all 154 steps so you won't be left guessing how anything was done.

Airbrush Concepts DVD by Craig Fraser Approx Run Time: 30 min - DVD ONLY PN: VT 1000

Radical Helmet Graphix DVD by Craig Fraser

Approx Run Time: 90 min - DVD ONLY PN: VT 1100

Craig Fraser demonstrates his trick graphics used in Kustom helmet painting. From masking techniques to stencils and freehand airbrushing, Craig incorporates these all into a seamless design. A must for all kustom beginning or advanced painters.

Airbrush From Scratch with Raphael Schnepf DVD Approx Run Time: 60 min - DVD ONLY PN: VT 1500

This is a must-see video for beginning airbrush enthusiasts. Airbrush instructor Raphael Schnepf teaches beginners the art of airbrushing using proven methods and techniques, instructing the viewer how to avoid common problems and mistakes.

Airbrush Glass Painting with Raphael Schnepf

Approx Run Time: 63 min - DVD ONLY PN: VT 800 DVD

Raphael Schnepf presents step-by-step instructions to guide you through airbrush painting sand carved glass. Learn the ins and outs of design transfer, masking, sand carving, airbrush painting and backing techniques.



With Robert Paschal

Learn from Robert Paschal the fundamentals of airbrushing in a foolproof, easy and straightforward method.

Robert covers these concepts and more:

- Introduction to different types of airbrushes and air sources
- How to clean your airbrush quickly and easily
- Exercises to gain airbrush control
- How to use FrisketFilm
- Creating 3 dimensions with shading

PN: VT 070





ARTOOT



All together in one kit are the necessary materials needed to complete the exercises in Robert Paschal's book, Basic Airbrush Techniques (sold separately).

Included in the Exercise Kit:

- Com-Art Airbrush Paints, 1 oz Black and 1 oz Red
- 1 oz Bottle of Medea Airbrush Cleaner
- 8 Sheets of Artool FrisketFilm
- Iwata Art Knife For Cutting FrisketFilm
- 5 Double-Sided, Pre-Printed Exercise Sheets

PN: VT 075



iwata

iwata

100000

sen ivvat

Iwata Airbrush Sets



Item #IW 440

- Set Includes: • Iwata Studio Series Smart let Compressor
- Iwata Eclipse CS Airbrush
- 8 oz. Bottle of Medea Airbrush Cleaner
- Six Wicked Colors from Createx Colors
- Automotive Cheap Tricks & Special
- FX II Book By Craig Fraser Artool Kustom FX Bullet-Ridden
- Freehand Airbrush Template
- Artool SteamDriven Steam Skull Freehand Airbrush Templates (Regular 10"x8", BONUS! Mini Series 7"x5" and an EXCLUSIVE! Micro-Mini Template 5"x4")
- Craig Fraser's Magic Box of Tricks DVD



By Craig Fraser

Item #IW 445

- Set Includes: • Iwata Studio Series Power Jet Plus
- **TUBULAR** Compressor
- Iwata Kustom Eclipse CS Airbrush
- 10 ft Braided Air Hose
- Quick Disconnect Set
- Six Wicked Colors from Createx Colors
- Craig Fraser's Magic Box of Tricks DVD



• Automotive Cheap Tricks & Special FX II Book Artool Kustom FX Bullet-Ridden Freehand Airbrush Template • Artool SteamDriven Steam Skull Freehand Airbrush Templates (Regular 10"x8", BONUS! Mini Series 7"x5" and an EXCLUSIVE! Micro-Mini Template 5"x4")



iwata Airbrush Sets

Only from Iwata. these airbrush kits will have you learning on the best equipment in the industry.

Each kit includes an assortment of materials that will have you airbrushing fast and producing impressive results.

Check out iwata-medea.com for new sets.

iwata

Item #IW 100

Set Includes:

- Iwata Studio Series Sprint Jet Compressor
- Iwata Eclipse BS Airbrush
- Airbrush From Scratch DVD
- Pistol-Grip Filter
- Artool Freehand Template (FH-1)
- 10 bottles of Medea Com-Art Colours • 8 oz bottle of Medea Airbrush Cleaner

Item #IW 200

Set Includes:

- Iwata Studio Series Smart Jet Compressor
- Iwata Eclipse CS Airbrush
- Airbrush From Scratch DVD
- Artool Freehand Template (FH-2 SP)
- Pistol-Grip Filter
- The Freehand Airbrush Template Instruction Video on DVD
- 10 bottles of Medea Com-Art Colours
- 8 oz bottle of Medea Airbrush Cleaner





A Complete Course

Item #IW 126

Set Includes:

- Iwata Studio Series Ninja Jet Compressor
- NEO for Iwata BCN Siphon-Feed
- Dual-Action Airbrush
- Table-Top Cleaning Station
- Course by Robert Paschal
- Basic Airbrush Techniques Exercise Kit



iwata

Item #IW 300

- Set Includes: • Iwata Studio Series
- Smart Jet Compressor
- Iwata HP-C Plus Airbrush • 8 oz bottle of Medea
- Airbrush Cleaner
- Watercolor Sampler Set
- Watercolor brushes • Ampersand clayboard
- Watercolor paper
- 6 well mixing palette



iwata sce \Box **Hobby Set** Iwata All-Purpose Modeler's Kit





Set Includes:

- Iwata Studio Series Smart Jet Compressor
- Iwata Eclipse BCS Airbrush
- Triple-Action Handle
- 10 Bottle Adapter Caps
- 10 Bottles of Medea Com-Art Colours
- 8 oz bottle of Medea Airbrush Cleaner
- The Freehand Airbrush Template Instruction DVD by Bob Soroka
- Artool Freehand Airbrush Template (FH-6 SP)



Item #IW 125

Set Includes:

- Iwata Studio Series Ninja Jet Compressor
- NEO for Iwata CN Gravity-Feed Dual-Action Airbrush
- Table-Top Cleaning Station
- Basic Airbrush Techniques: A Complete Course by Robert Paschal
- Basic Airbrush Techniques Exercise Kit



Basic Airbrush Techniques: A Complete



Item #R 4600

Set Includes:

- Iwata Revolution CR airbrush
- 14 oz can of Air•Blast
- 6 ft air hose • Air regulator
- 4 oz Medea Airbrush Cleaner
- Durable Carrying Case

Item #R 2100

Set Includes: • Iwata Revolution BCR airbrush with 2 oz cylinder • 14 oz can of Air•Blast • 6 ft air hose • Air regulator • 4 oz Medea Airbrush Cleaner • Durable Carrying Case



Item #R 1100

Set Includes:

- Iwata Revolution SAR airbrush with 2 oz cylinder
- 14 oz can of Air•Blast
- 6 ft air hose
- Air regulator
- 4 oz Medea Airbrush Cleaner
- Durable Carrying Case

| | | | | | 1 | | - / | X | 41 | | | | Y) | 6 | | 1 | 12 | $\mathcal{E}^{(1)}$ | | | 1 | 16 | 14 | Ê. | | / | | | | | | | | | d. | | |
|--|--------|-------|--------|--------|--------|----------|----------|----------|----------|------------|----------|----------|---------|-----------|------------|-----------|------------|---------------------|----------|----------|-----------------------|----------|----------|----------|----------|--------|----------|--------|------------|------------|--------|--------|--------|--------|----------|--------------|------------|
| Standard | _ | | - | | | | | |) Plus | . . | エ | = | Plus | HP-B Plus | HP-SB Plus | HP-C Plus | HP-BC Plus | S | l v | BS I | BS traphics | s | | | | េះ | ∝ | AR I | <u>~ </u> | ا <u>م</u> | F3 | R2 | | 24 | . I | I | |
| O Optional | K-CM | K-CH | K-TH | K-CS | K-TR | CM-B | CM-SB | CM-C | CM-C PI | HP-AH | HP-BH | HP-CH | HP-A PI | HP-B | HP-S | HP-C | HP-B | HP-BCS | HP-BS | HP-SBS | HP-SBS Auto-Graphi | HP-CS | 99 | 63 | 65 | HP-BCR | HP-CR | HP-SAR | HP-AR | HP-BR | HP-TR1 | HP-TR2 | HP-M1 | HP-M2 | BCN | CN TRN1 | TRN2 |
| Descriptions | | | usto | | | _ | ustom | | _ | | li-Line | | | | orma | | | | | | Eclip | | | | | | | _ | | voluti | | | | | | IEO for Iw | |
| Item Number | K 9000 | K9100 | K 9200 | K 9300 | K 9400 | ICM 2002 | ICM 3002 | ICM 4002 | ICM 4502 | H 1100 | H 2100 H | H 4100 | | | | | | ECL 2000 | ECL 2500 | ECL 3500 | | | ECL 9000 | ECL 9100 | ECL 9200 | R 2000 | R 4500 R | 1000 R | 1500 | R 2500 | R 5000 | R 5500 | R 1050 | R 1060 | N 2000 N | 4500 N 5 | 500 N 5000 |
| Sets* | | | | | | | | | | | | | | | | | | ECL 2001 | | | | ECL 4501 | | | | R 2001 | | | | | | | | | | | |
| 6 Pack** | | | | | | | | | | | | | | | | | | ECL 2006 | | | | | | | | | | | | | | | | | | | |
| Nozzle Size | 0.23 | 0.3 | 0.5 | 0.35 | 0.3 | 0.18 | 0.18 | 0.23 | 0.23 | 0.2 | 0.2 | 0.3 | 0.2 | 0.2 | 0.2 | 0.3 | 0.3 | 0.5 | 0.35 | 0.35 | 0.35 | 0.35 | 0.6 | 0.3 | 0.5 | 0.5 | 0.5 | 0.5 (| 0.3 | 0.3 | 0.3 | 0.5 | 0.3 | 0.4 | 0.5 0 | J.35 O. | .35 0.5 |
| Optional Nozzle Sizes | | 0.2 | | 0.5 | 0.5 | 0.23 | 0.23 | 0.18 | 0.18 | 0.3 | 0.3 | 0.2 | 0.3 | 0.3 | 0.3 | 0.2 | 0.2 | 0.35 | 0.5 | 0.5 | 0.5 | 0.5 | | 0.5 | 0.3 | | | | | | | | | | | | |
| 8 Matched Head System | | | | | | • | | • | • | | | | | | | | | | | | | | | | | | | | | | | | | | | | |
| Z Screw-In Nozzle | | • | • | | | | | | | • | | • | • | • | • | • | • | | | | | | • | • | • | | • | • | • | • | • | • | • | • | • | • • | • • |
| Drop-In Self-Centering Nozzle | | | | | | | | | | | | | | | | | | • | • | • | • | • | | | | | | | | | | | | | | | |
| Gravity-Feed Body Cavity 1/32 oz. (.9 ml) | | | | | | | | | | | | | | | | | | | | | | | | | | | | | • | | | | | | | | |
| Gravity-Feed Cup 1/16 oz. (1.8 ml) | | | | | | • | | | | | | | | • | | | | | • | | | | | | | | | | | • | | | | | | <u> </u> | • |
| Gravity-Feed Cup 1/3 oz. (9.9 ml) | | | | | | | | • | • | | | • | | | | | | | | | | • | | | | | • | | | | | | | | | • • | • |
| Gravity-Feed Cup 1/2 oz. (14 ml) | | • | ٠ | • | 0 | | | | | | | | | | | | | | | | | | | | | | | | | | | | | | - C | | |
| Gravity-Feed Cup 3/4 oz. (21 ml) | | | 0 | | • | | | | | | | | | | | | | | | | | | | | | | | | | | | | | | | | |
| Gravity-Feed Side Cup 1/2 oz. (14 ml) | | | | | | | 0 | | | | | | | | 0 | | | | | 0 | • | | | | | | | | | | • | • | | | | | • |
| Side-Feed Cup 1/8 oz. (3.5 ml) | | | | | | | • | | | | | | | | • | | | | | • | 0 | | | | | | | | | | | | | | | | |
| Side-Feed Cup 1/4 oz. (7 ml) | | | | | | | 0 | | | | | | | | 0 | | | | | 0 | 0 | | | | | | | | | | | | | | | | |
| Side-Feed Bottle 1 oz. (28 ml) | | | | | | | 0 | | | | | | | | 0 | | | | | 0 | • | | | | | | | | | | 0 | 0 | | | | | 4 |
| Siphon-Feed Bottle 3/4 oz. (21 ml) | | | | | | | | | | | | _ | | | | | • | | | | | | | | | | | | | | | | | | | - | |
| Siphon-Feed Bottle 2 oz. (56 ml) | | | | | | | | | | | | | | | | | | • | | | | | | | | • | | • | | | | | | | | | |
| High Strength Jar 3 oz. (84 ml) | | | | | | | | | | | | _ | | | | | | | | | | | • | | | | | | | | | | | | | | |
| Stainless-Steel Cup 4 oz. (110 ml) | | | | | | | | | | | | | | | | | | | | | | | 0 | • | 0 | | | | | | | | | | | | |
| Stainless-Steel Cup 7 oz. (200 ml) | | | | | | | | | | | | | | | | | | | | | | | 0 | • | | | | | | | | | | | | | |
| Aluminum Cup 8 oz. (225 ml) | | | | | | | | | | | | | | | | | | | | | | | 0 | • | • | | | | | | | | | | | | |
| Gravity-Feed Bottle 1 oz. (28 ml) | | | | | | | | | | | | _ | | | | | _ | | | | | | | | | | | - | | | | | | | • | <u></u> | • |
| Siphon-Feed Bottle Sets | | | | | | | | | | | | | | | | | 0 | 0 | | | - | | 0 | 0 | | 0 | | 0 | | | | | | | 0 | | 0 |
| Side-Feed Bottle Sets | | | | | | | 0 | | | | | _ | | | 0 | | | | | 0 | 0 | | | | | | | | | | 0 | 0 | | | | | |
| Single-Action | | | | | | | | | | | | | | | | | | | | | | | | | | | | • | | | | | • | • | | | |
| Dual-Action | • | • | | • | • | • | | • | • | • | | • | • | • | • | • | • | • | | • | | • | | | | | • | | • | • | • | | | | • | • • | • • |
| F Fixed Double-Action | | | | | | | | | | | | _ | | | | | | | | | | | • | • | • | | | | | | | | | | | | |
| Micro-Line to 3/4 in. (20-mm) | | | | | | • | • | - | | | | _ | | | | | | | | | | | | | | | | | | | | | | | | | - |
| Micro-Line to 1 in. (25-mm) | • | | | | | | | • | • | _ | | _ | | | | | | | | | | | | | | | | _ | - | | | | | | | | |
| Hairline to 3/4 in. (20-mm) | | - | | | | | | | | • | | | | • | • | - | _ | | | | | | | | | | | | • | - | | | | | | | - |
| Hairline to 1 in. (25-mm) | | • | | | | | | | | | | • | | | | • | • | | | | | | | | | | | | | • | • | | • | | | • | |
| Hairline to 2 in. (50-mm) | | | | • | | | | | | | | | | | | | | • | | | | • | | | | | - | _ | | | | • | | | - | | • • |
| Fine-Line to 1-1/2 in. (38-mm) | | | | | • | | | | | | | _ | | | | | | | | | | | - | - | | • | • | • | | | | | | • | • | | |
| 7 1/8 in. to 2-1/2 in. (3-mm to 63-mm) Round or Oval | | | | | | | | | | | | | | | | - | | | | | | | | • | • | | | - | - | - | | | | _ | | | |
| Round Pattern | • | • | • | • | • | • | • | • | • | • | • | • | • | • | • | • | • | • | • | | | • | • | • | • | • | • | • | • | • | • | • | • | • | • | • • | • • |
| Fan Pattern | | | • | | | - | | | | | | | | | - | - | | | - | | - | | • | | • | | - | 0 | - | - | | | | | | _ | |
| Pre-Set Handle | | • | • | - | | • | • | • | | 0 | | 0 | 0 | 0 | | 0 | 0 | 0 | 0 | | 0 | 0 | | | | 0 | | | 0 | 0 | | | | | | _ _ _ | • • |
| Pre-Set Cut-Away Handle | • | | | • | • | | | | • | • | • | • | • | • | • | • | • | 0 | 0 | 0 | 0 | 0 | | | | 0 | | | 0 | 0 | | | | | | | |
| Single Cut-Away Handle Solid Ergonomic Handle | | | | | | | | | | 0 | 0 | 0 | 0 | 0 | 0 | 0 | 0 | • | • | • | • | • | | | | • | | | • | • | | | | | | _ | |
| Adjustable Main Lever Tension | • | | | • | | • | | • | • | | • | Ť | • | • | • | • | • | • | | | | • | | | | | | | • | • | | | | _ | | | + |
| Adjustable Main Lever Tension Micro Air Control (MAC) Valve | • | • | • | | | | - | • | • | • | • | • | • | • | - | • | - | - | • | • | • | • | | | | • | • | • | • | - | | | | | | | |
| Right- or Left-Hand Cup Position | | • | | | | | • | | - | — | | - | | | • | | | | | • | • | | | | | | | | | | | | | _ | | | |
| Replaceable PTFE Needle Packing | • | • | | • | • | • | • | • | • | • | • | • | • | • | • | • | • | • | • | • | • | | | | | • | • | • | • | • | • | • | | | | _ | |
| Crown Cap | • | • | | 0 | 0 | • | • | • | • | 0 | 0 | 0 | 0 | 0 | 0 | 0 | 0 | 0 | 0 | 0 | 0 | 0 | | | _ | 0 | | | 0 | 0 | 0 | 0 | | _ | | | |
| Pre-Set Needle Adjustment | | 5 | | | | | - | - | - | – | | \sim | | | | - | | | | | 0 | ~ | | | • | | | - | | - | 0 | | | | | _ | |
| Air Pressure Adjustment | | | | | | | | | | | | | | | | | | | | | | | • | | | | | | | | | | | | | | |
| Fan Pattern Adjustment | | | | | | | | | | | | | | | | | | | | | | | • | | • | | | | | | | | | | | | |
| Cartridge-Style Air Valve Set | | | | | | | | | | | | | | | | | | | | | | | • | | • | | | | | | | | | | | | |
| Round Pattern Air Cap | | | • | | | | | | | | | | | | | | | | | | | | • | | | | | | | | | | | | | _ | |
| Fan Pattern Air Cap | | | • | | | | | | | | | | | | | | | | | | | | • | • | • | | | | | | | | | | | | |
| | | | - | | | | | | | | | | | | | | _ | | | | | | | - | • | | | | | | | | | _ | | | |

*Sets: ECL 2001 and ECL 4501 include airbrush, bottle (ECL 2001 only), hose, cleaner and paint. R2001 includes airbrush, bottle and hose ** 6 Pack includes 6 airbrushes only

| | | | | | | | B | | | |
|-----------------|--|--------|--------|--------|--------|---------|-------------------------|--------------------------|--------|---------|
| | Standard Optional | RG-3 | LPH-50 | LPH-80 | W-101 | LPH-101 | Super Nova base coat | Super Nova clear coat | W-400 | LPH-400 |
| | Descriptions | | | | | oray Gu | | | | - |
| | Item Number | H 9100 | LPH-50 | LPH-80 | H 9901 | LPH-101 | H 9200 | H 9250 | H 9940 | LPH-400 |
| | Nozzle Size | 0.6 | 0.6 | 0.6 | 1.0 | 1.4 | 1.3 | 1.4 | 1.4 | 1.4 |
| | Screw-In Nozzle | • | • | • | • | • | • | • | • | • |
| | 0.4-mm or 1.0-mm Nozzle/Air Cap/Needle Conversion | 0 | 0 | 0 | | | | | | |
| Nozzle | Air Cap Conversion | | | | | | | | | 0 |
| ÖZ Z | 1.3-mm, 1.5-mm or 1.8-mm Nozzle Conversion | | | | 0 | | | | | 0 |
| | 1.0-mm, 1.2-mm, 1.3-mm, 1.5-mm 1.8-mm or 2.0-mm Nozzle Conversion | | | | | 0 | | | | |
| | 1.2-mm, 1.3-mm, 1.6-mm or 1.8-mm Nozzle Conversion | | | | | | | | 0 | 0 |
| | Plastic Cup 2 oz. (70 ml) | | | 0 | | | | | | |
| voir | Stainless-Steel Cup 4 oz. (130 ml) | • | • | | 0 | 0 | | | | |
| Paint Reservoir | Stainless-Steel Cup 7 oz. (200 ml) | 0 | 0 | | 0 | 0 | | | | |
| Paint | Aluminum Cup 5 oz. (150 ml) | | | • | | | | | | |
| | Aluminum Cup 8 oz. (250 ml) | 0 | 0 | | • | • | | | | |
| Ļ | Gravity-Feed Cup 21 oz. (600 ml) | | | | | | • | • | • | • |
| Irigger | Fixed Double-Action | ٠ | • | • | • | • | • | • | • | • |
| | 1/8 in. to 2-1/2 in. (3-mm to 63-mm) Round or Oval | • | • | | | | | | | |
| £ | up to 4 in. (100-mm) | | | • | • | | | | | |
| atter | up to 8 in. (200-mm) | | | | | • | | | | |
| spray Patte | up to 12 in. (300-mm) | | | | | | • | • | • | • |
| ທ | Round Pattern | • | | | | | | | | |
| | Fan Pattern | 0 | • | • | • | • | • | • | • | • |
| | Stainless-Steel Paint Passage | | • | • | • | • | • | • | • | • |
| | Replaceable PTFE Needle Packing | | | • | • | • | • | • | • | • |
| () | Pre-Set Needle Adjustment | • | • | • | • | • | • | • | • | • |
| Features | Air Pressure Adjustment | | • | • | • | • | • | • | • | • |
| Те | Fan Pattern Adjustment | | • | • | • | • | • | • | • | • |
| | Cartridge-Style Air Valve Set | • | • | • | • | • | • | • | • | • |
| | Round Pattern Air Cap | • | | | | | | | | |
| | Fan Pattern Air Cap | 0 | • | • | • | • | • | • | • | • |



Kustom Lifestyle. Love it. Live it. Wear it.

The online store where you'll find our branded gear that the airbrush pros wear. Our growing line of products include shop shirts, bowling shirts, Hawaiian shirts, long-sleeve T-shirts and genuine Iwata-Medea/Artool staff shirts. Our killer swag is designed by famous artists like Craig Fraser, Steve Vandemon, Dennis Mathewson and many more to come.











ANEST IWATA-MEDEA, Inc. - 1336 N. Mason St., Portland, OR 97217 tel 503-253-7308 - fax 503-253-0721 - info@iwata-medea.com



©2014 ANEST IWATA-MEDEA, Inc. All rights reserved. Item No. Z 100 1. July 1, 2014



Hohhu Mas



MASTER

SERIES

RADU VERO

SOLD AS SET

FH RV

THE PHARAOH THE BIRD

5.5" x 7"

9.5" x 13"



by ROBERT PASCHAL

INTRO SERIES FH IST

"In 2011 Gerald Mendez shared with me a much smaller version of this same popular template which one of his students from Bogota, Colombia created by hand — it was perfect! Gerald and I were so amazed at how useful this mini size performed that we knew it was necessary to release The BIG SHIELD™ Special Edition Set. En 2011 Gerald Méndez compartió conmigo una versión mucho más pequeña de esta misma plantilla tan popular que uno de sus estudiantes en Bogotá, Colombia cortó a mano - fue perfecto! Gerald y yo estábamos tan sorprendido por la gran utilidad que este tamaño míni realizo, y nos dimos cuenta que era necesario crear



"When you are short on time and you need additional tools at the ready, use my BLASTED FX™ Artool® Freehand[®] Airbrush Templates to get the job done with professional results every time! Cuanda tienes poco tiempo y necesitas herramientas adicionales en la lista, utiliza mi BLASTED FX™ Artool® Freehand® lates para poder terminar el Trabajo con resultados profesionales en cada ocacion!

SPECIAL NOTE: Artool® CIRCLE FX™ and OVAL FX™ Templates are essential for your art-box arsenal Accurate circles and ovals for nearly any large or small project. Artool* CIRCLE FXTM y la p OVAL FXTM son esenciales para tu arsenal arte en la caja de herramientos! Circulos y óvalos precisos para casi cualquier proyecto sea grande o pequeño.



"I have been creating Carbon Fiber FXTM in my artwork since 2002 with awesome results! He creado fantasticos efectos de Fibra de Carbon con mi Artool"



Produced with exacting laws out precision, these templates use a special polymer-coated material and are SOLVENT RESISTANT. With proper care, and without folding, all Artools Carbon Fiber FX-Templates will withstand years of repeated user Producidas con precision exacts y contacts con liner, estas plantillas suffican un recubrimiento de un polimero especial y son resistentes a ciertos polyentes. Con el cuidado adecuado, y sin doblarías, todas la plantillas de Artools Carbon Fiber FX soportarán años de uso continuol

"Designed to introduce the beginning airbrusher to the many uses of Freehand" Airbrush Templates and consisting of seven template shapes, the Intro Series'" comes







MR. POTATO BONZ MR. POTATO BONZ STUPH #2 FH SK28 10" x 8"

STUPH #1

FH SK27

10" x 8"

FH PRY 2

8" x 10"

BURIAL GROUND FH SK29 8" x 10"

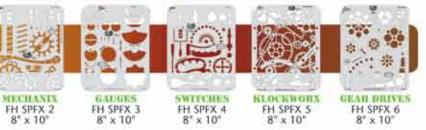
KALAVERAS FH SK30 10" x 8"

BONZ III FH SK31 8" x 10"

"Even the Skullmaster" Series needed a bit of Steampunking!" - Craig Fraser



"Laser-cut polymers for that unique Neo-Victorian, retro-futuristic techno rendering! Esta plantilla de polímeros a sido cortada con láser para dar ese estilo único Neo-victoriano, y retro-futurista!" - Craig Fraser



"Modern-day stencils created in the technical spirit of the Victorian age, Modernas plantillas para perografa creadas con el — Craig Fraser



"Avaster dram of skullduggery I hath neer spied." (Pirates have bad diction.) In Piracy™ I wanted set out to create a series of stencils that covered every aspect of the buccaneer lifestyle." — Craig Fraser




"Direct from the land of fire and ice ... to satisfy your inner viking! Directamente de la tierra de el hielo y el fuego para





7.



"After airbrushing with the Artool® Freehand® Templates (The Essential Seven Series™ FH 1, 2, 6, 7 and the FH RV Master Series™) to render real fire on hotrods and motorcycles, I decided to work with Artool® to create a unique set of templates for realistic flames: The TRUE FIRE® Series! This ain't your daddy's flame job!" - Mike Lavallee





FINE SPLAT™ Nozzle Create finer texture effects using the FINE SPLAT™ Grunge FX™ tip.

FAT SPLAT™ Nozzle Create larger texture effects using the FAT SPLAT™ Grunge FX™ tip.

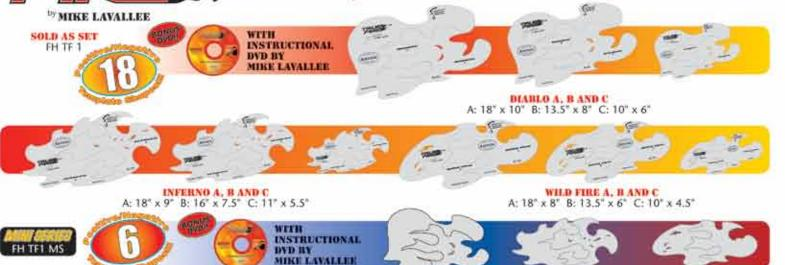
WILD FIRE

7" x 3"

"I designed these templates to help create my TRUE FIRE" effect. With an art knife, simply cut the tiny connecting tabs on each TRUE FIRE[®] template to reveal 18 positive/negative shapes and you are ready to go to work! BONUS! Included in the TRUE FIRE[®] is the Artool[®] Instructional TRUE FIRE[®] Template DVD by Mike Lavallee. In this video I share the tips and tricks on how to create your own realistic fiery effects!" - Mike Lavallee

INFERNO

7" x 3.5"



DIABLO

7" x 4"

" MIKE LAVALLEE SOLD AS SET FH TF 2 FIREBALL A, B AND C

A: 14" x 10.5" B: 10.5" x 8" C: 7.5" x 5.5"





BONUS! ALSO INCLUDED: TECH SUPPORT

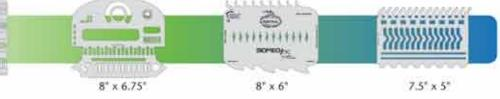
SOLD AS SET: BMFX 1 Set contains 2 templates with multiple pieces. plus Tech Support

BONUS! ALSO INCLUDED: TECH SUPPORT

SOLD AS SET BMFX 2 Set contains 2 templates with multiple pieces plus Tech Support







Only available with Skull Buster and Spinal Trap 8" x 6.5"

"I've turned up the heat on TRUE FIRE" with 2ND DEGREE BURN"! I took the shapes I used most often from the first ARTOOL* TRUE FIRE* Set, and expanded on the hottest configurations. With 2ND DEGREE BURN" you can add some fiery new dimensions to your own inferno. With an art knife simply cut the tiny connecting tabs next to arrows on each TRUE FIRE 2* template to release the 21 positive/ negative shapes. Now you're ready to burn!" - Mike Lavallee

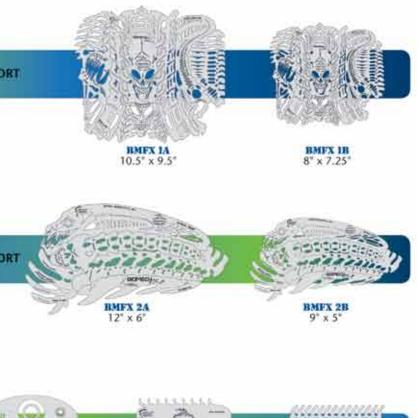


PYRO A, B AND C A: 13.5" x 10.5" B: 10" x 8" C: 7.5" x 6"



A: 16" x 10.5" B: 12" x 8" C: 9" x 5.5"

My inspiration for the Artool[®] BioMech FX[™] Templates came from the 70's & 80's si-fi cinema with bio-mechanical backgrounds and alien creatures. My goal is to pass along some of the ideas I had while watching these outrageous films. Airbrushing bio-mechanical imagery is now a breeze with the Artool" BioMech FX"" Freehand Airbrush Templates." - Mike Lavallee





"The Artool® BONEHEADZ" Freehand® Airbrush Templates make raising the dead a snapl No more grave robbin' and late-night diggin' to deal with for the fresh look of human skulls. I especially like using BONEHEADZ[™] for doing both sides of motorcycle tanks and helmets. Painting both skulls exactly the same on each side of a compound surface can be challenging -- with BONEHEADZ" it's a breeze. To achieve this dynamic effect, simply flip the template over and you'll have the perfect mirror mage which will cut your skull paintin' time in hall!" --- Mike Lavallee









SOLD AS SET FH BH1

SM 6" x 4.75"

MED 8" x 6.25" LG 10.5" x 8.25"

XLG 13.25" x 10.5"

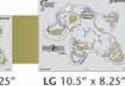




SOLD AS SET FH BH3

SOLD AS SET FH BH2

SM 6" x 4.75" MED 8" x 6.25"



XLG 13.75" x 11"



0 SM 6" x 4.75" MED 8" x 6.25" LG 10.5" x 8.25"



XLG 13.75" x 11"



"I'm famous for painting my wicked skulls and killer True Fire® on everything that drives, flies or floats. Now you can create your own wickedness with my Artool® HOTHEADZ" Freehand® Airbrush Templates. Use your HOTHEADZ^{**} fire n' skulls templates on a variety of projects like: motorcycles, trucks, R/C cars, vehicles, guitars and morel^{*} — Mike Lavallee







Ejemplo Paso a Paso por Gerald Mendez en Inglés y Español incluido en cada paquete.

"Take a journey of discovery through the lens of the Artool' Aztec FX". This is your time! Vibja y descubre el arte a travez de el lente de Artool' Aztec FX". Este es el



5" x 7'




5.5" x 5.5"

SOLD AS SET FH AZTEX 1

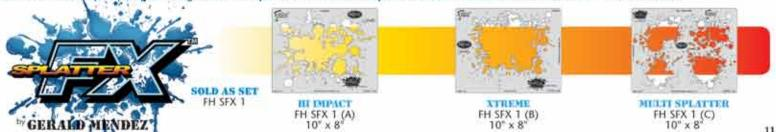
^{by}GERALD MENDEZ

"Create unlimited textural possibilities: rocks, stone textures, outer space scenes, splashes, an endless variety of backgrounds, textural graphics, detailed reptilian skin effects and so much more! Crea un ilimitado numero de texturas: rocas, galaxias y efectos espaciales, salpicados y gran variedad de efectos con textura como piel de reptiles y mucho mas!" — Gerald Mendez



"The Artool Texture FX2" Freehand: Airbrash Templates are a compilation of natural & organic effects and are designed to create unlimited textural possibilities. Los Plantillas para Aerografia de Artool[®] Texture FX2[®] Freehand[®] son una recopilación de efectos naturales y orgánicos, están diseñadas para crear texturas ilimitadas." - Gerald Mendez





and Spanish INCLUDED on each package. Crea texturas con posibilidades ilimitadas y deja volar tu imaginación! Artool®



10° x 10°

3.5° x 3.5'

Produced with exacting laser-cut precision, these templates use a special polymer-coated material and are SOLVENT RESISTANT. With proper care, and without folding, all Artoole Aztec FX-Templates will withstand years of repeated user Producidos non-precision exacts y contacter and state plantilies attraction and exact plantilies attraction of european expected y son mathematics a clerc the de Artool: Arne 62 - sopertariet altes de mu e



of maherial and are SOLVENT RESISTANT. With proper same, and with minore will initiate yours of repeated usel Producidas con precision exacta y cortadas con laser, estas plantillas uditan un recubrimiento de un polimero especial y son resistentes a cliertos rentes. Con el cuidado adecuado, y un doblarías, todas la plantillas de Artooly Texture FX2+ soportarán años de uso continuo!

Create natural and dramatic effects with the Artool^{*} Splatter FXTM. Add endless splatters with awesome color transitions!! Ahora podra crear efectos naturales y tillos para aerografia Artool[®] Splatter FX™. Y añada salpicaduras con transiciones de color increibles. — Gerald Mendez



7" x 9"

9" × 12

8" x 12

9" x 12"

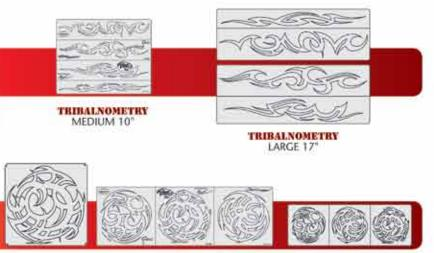
9" x 12"

9" x 12"

9" x 12"



"Since all of the TRIBALNOMETRY shapes are linear they can be either applied to long 'n straight(er) areas, OR you can curve them around bike tanks, fenders and/or other irregularly shaped surfaces for masking out various tribal styles and create tribal bands to infinity! CIRQUE DU TRIBLE'TM shapes work perfectly for a myriad of background images. Whichever one of the TRIBLE' shapes you use, they are great for shading or for creating extremely intricate symmetrical themes.



CIRQUE DU TRIBLE' MEDIUM 6"

CIRQUE DU TRIBLE' SMALL 3.5"

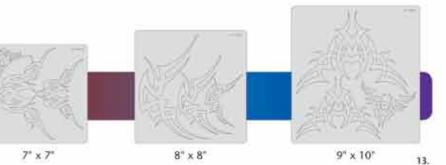
"Tribal Masters II® Cornered™ from Artool® makes it easy to master symmetrical framework tribal designs - in minutes instead of hours - around your artwork or themes which you've created from Tribal Master It in addition, you can render additional tribal patterns using any of the Tribal Masters® by interfacing Cornered™ with either Tribalnometry™ or Cirque Du Tribié™. The various sizes of Tribal Masters II® Cornered™ perform amazingly well for rendering tribal





7" x 7"

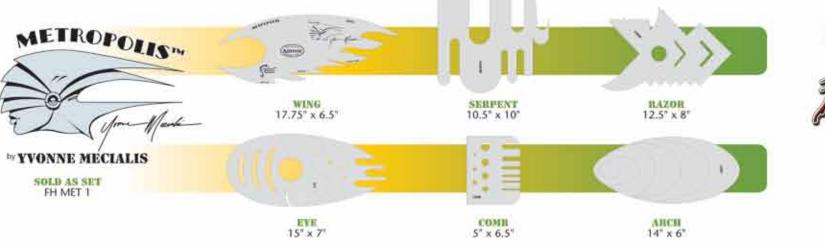
7" x 6.5"





"The Metropolist" Templates are so versatile that they can be used for a myriad of airbrush applications. Whether you're adding an accent to your piece, or creating a sleek futuristic theme, Metropolis¹³⁴ is a welcomed addition to any artist's tool box!" --- Yvonne Mecialis

mejorar sus Skullz." - Scott MacKay











Dean Loucks paints murals large and small, the most fantastic custom paint and graphics on boats, automobiles and coaches. He is a master of applying the changing pearl effects and gradients that fade color over a stretch of 40 feet and are not blotchy. With his Artool[®] Long Lines Series[™], Wired[™], Dean helps you achieve some of those large effects easily!




FH LL 1

When separated, each WIRED" Artool Template Measures 48" x 4"





Artool[®] presents instructional videos by renowned airbrushers Mike Lavallee, Bob Soroka and Eddie Young which illustrate the expert strategies and secret tips 'n tricks to make your artwork exceptional! You'll see many examples, shortcuts and color formulas that will allow you to make your own artwork flow much easier and faster with professional results.



Artool[®] Freehand[®] Airbrush Template DVD by Eddie Young

Step into the studio of **Eddie Young** as he demonstrates his Artool[®] Freehand[®] **Airbrush Templates** in a sixty minute airbrush instruction video and digitally remastered DVD.

"A must for any airbrush artist!" — Airbrush Magazine FHV 1 DVD ARTOOL FREEHAND **AIRBRUSH VIDEO DVD** Approximate Run Time: 60 minutes





Watch as Bob Soroka walks you through his creation on the front cover of the DVD packaging using Artool's Signature Series Essential Seven Templates[™].

"Artool[®] Templates are the ultimate weapons for your airbrush arsenal!" FHV 2 DVD

Approximate Run Time: 45 minutes



Artool[®] Instructional **TRUE FIRE®** Template DVD by Mike Lavallee

Watch as Mike Lavallee airbrushes with his Artool[®] True Fire[®] Templates to create his blazing masterpieces! Create your own heat with the

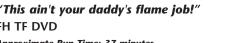
"This ain't your daddy's flame job!" FH TF DVD

Approximate Run Time: 37 minutes

ARTOOL



Artool[®] True Fire[®] Templates.



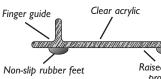


Patent No. D368,929

The Ultimate Bridge Never smudge your artwork again!



With the non-flexing ARTIST BRIDGE you will never smear or smudge your artwork again because you are always resting an 1/8" above your work. The clear acrylic allows you to keep an eye on your work at all times. You can control all soft and wet mediums with confidence, whether rendering details or cutting in accurate line work. Use paintbrush, pastels, charcoal, markers or airbrush with professional results every time!



CLEAR ACRYLIC MRC-12 12" = 30 cm MRC-18 18" = 46 cm

brotects your art

Raised surface design



The Artool® CUTTING MATS are made of a 3-ply high-tech polymer material, and constructed with a self-healing surface to hold up under repeated use with art and mat knives or rotary cutters. The calibrated inch grid lines make cutting easy. If an Artool® CUTTING MAT should become bent or distorted, simply heat it in sunlight or hot water until it becomes pliable and then lay the mat flat.

GRAY/BLACK

FFCMA4/OG 8.5" x 12"/22 x 30 cm FFCMA4/FT 8.5" x 12"/22 x 30 cm FFCMA3/OG 12"x 18"/30 x 45 cm FFCMA2/OG 18"x 24"/45 x 60 cm FFCMA1/OG 24"x 36"/60 x 90 cm FFCMA1/FT 24"x 36"/60 x 90 cm

TRANSLUCENT FFCMA3/FT 12"x 18"/30 x 45 cm FFCMA2/FT 18"x 24"/45 x 60 cm



Cut Straight and Safe!



Thanks to the patented raised-edge design, the **CUTTINGRAIL**® prevents sharp blades from hopping over the top and cutting your fingers. The non-slip backing locks onto any surface for extra protection and safety. Cut sign vinyl, paper, board, frisket or textiles the safe way!

Tempered aircraft aluminum - Strong and rigid as steel!



Raised edge design protects vour fingers

METALLIC SILVER

| CR-6 | 6" = 15 cm | CR-18 | 18" = 46 cn |
|-------|-------------|-------|--------------|
| CR-12 | 12" = 30 cm | CR-24 | 24" = 61 cn |
| CR-15 | 15" = 38 cm | CR-30 | 30" = 76 cn |
| | | CR-36 | 36'' = 92 cm |

ARCHITECTURAL SCALES



The opposite bevel ARCHITECTURAL SCALES in 1/16" & 1/32" and 1/4" & 1/8" permanent photo-etched continuous calibrations in two sizes are manufactured from tempered aircraft aluminum with continuous calibrations.

| 1/16" & 1/ | ' 32 '' | 1/4" & 1 | /8″ |
|------------|----------------|----------|-----|
| AS1632-A 1 | 2″ | AS1418-A | 12″ |
| AS1632-B 6 | " | AS1814-B | 6″ |





Fairketfilm is a low tack, soft-peel, self-adhesive masking film which can be effectively used with most mediums. Available in matte and gloss finish, it has a translucent backing sheet for easy handling, cuts cleanly and can be removed from nearly every working surface. Artool® Faisker Film can be used in a variety of masking applications — from creating your own stencils to protecting your work from excessive handling.

• Available in matte and gloss finishes

- O Low-tack self-adhesive film
- Won't wrinkle, bleed or flutter under airbrush spray
- Can be removed and/or repositioned easily

"Artool® FRISHETFILM performs like it's supposed to, making the tedious and technical part of the airbrush experience enjoyable and more predictable."

- Michael Cacy

MATTE

- F 301 10" x 4 yds. Roll
- F 302 14" x 4 yds. Roll
- F 303 24" x 4 yds. Roll
- F 304 24" x 10 yds. Roll
- F 310 10 x 15" Sheets (8 ea. Per Pack)
- F 311 20 x 24" Sheets (10 ea. Per Pack)

GLOSS

- F 401 10" x 4 yds. Roll
- F 402 14" x 4 yds. Roll
- F 403 24" x 4 yds. Roll
- F 404 24" x 10 yds. Roll
- F 410 10 x 15" Sheets (8 ea. Per Pack)
- F 411 20 x 24" Sheets (10 ea. Per Pack)





The adhesive backing will not release and will stay on your painting, even when retouch lacquer is applied.

• Tinted film for easy reference and workability

• Low tack with secure adhesive strength (safe for artwork)

- Maximum stretch for irregularly shaped surfaces
- **© SOLVENT PROOF** Can be used with water-based and solvent-based paints.

"The kewlest thing about Artool® ULTRA MASK is that this film has a paper backing so you can run it through your plotter/cutter. I like it when a product can multi-task!"

- Craig Fraser

F-503 9" x 6.5 ft. Roll F-501 24" x 5 yds. Roll F-502 24" x 10 yds. Roll F-504 9" x 11" Sheets (5 ea. Per Pack)





Artmask^r is a multi-purpose, adhesive backed masking film which works well on any surface. It is especially suited for canvas applications and can be used on gesso board, Claybord, illustration board and especially watercolor papers. The adhesive backing will not release and will stay on your painting, even when retouch lacquer is applied.

- Easy to apply medium-tack adhesion to porous surfaces
- Won't wrinkle, bleed or flutter under airbrush spray
- Won't lift up paint when removed and/or repositioned
- SOLVENT PROOF Can be used with water-based and solvent-based paints.

"Art mask" is probably the best frisket tool that I have ever used. It is THE frisket for watercolors!" - Kirk Lybecker

- 18" x 10 yds. F-201
- F-202 18" x 25 yds.

Hobby Mask



Hobby Mask is a new clear adhesive airbrushing film, which is solvent-proof and can adhere to irregular and odd contours. It is especially suited for modelmaking applications, such as scale autos, RC car bodies, camouflage, armor patterns, weathering accents, racing stripes, modern geometric designs and nearly any airbrush or paint masking application.

- Great for detailed applications
- Perfect for compound surfaces
- SOLVENT PROOF Can be used with water-based and solvent-based paints.

"Artool® HODDy MdSk" makes fast work out of masking. A must for all model builders and hobbyists!" - RC Car Action Magazine

HM-1 6" x 10 yds.



HobbyMask is in a smaller size! HobbyMask Mini Series can be used much smaller projects, such as 1/8th - 1/25th model scales, RC cars, model airplanes and trains, model cars and kits, figure models, body art and a myriad of kustom automotive applications!







STREECHMASK[®] is a multi-medium, stretchable and flexible repositionable masking film. It is especially suited to conform to curved and irregular surfaces such as motorcycle tanks, helmets and automotive shapes for painting. It is a clear, thin film that cuts very easily and can be effortlessly manipulated and repositioned with your artwork always in view. Excellent for fine artists, auto graphics painters, sign painters, hobbyists, modelers, sculptors and general airbrushers.

- **•** Medium-tack adhesion to non-porous surfaces
- **O Won't wrinkle, bleed or flutter under airbrush spray**
- **•** Won't lift up paint when removed and/or repositioned
- **© SOLVENT PROOF** Can be used with water-based and solvent-based paints.

"Mask" is a product that has been needed for years in custom automotive painting. Now I can paint on motorcycle tanks like I paint on canvas. Thanks, Artool[®]!"

- Richard Sturdevant

| F-101 | 18" x 10 yds. |
|-------|---------------|
| F-102 | 18" x 25 yds. |





F 103 MS 6" x 10 yds.

StretchMask is in a smaller size! StretchMask Mini Series can be used on smaller scale projects, for kustom automotive painting applications, model cars and kits and a variety of other projects requiring a masking film for curved or compound surfaces.

